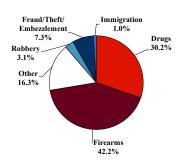
# District at a Glance

## **Eastern District of Missouri**

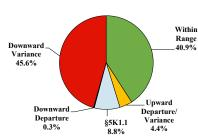
## Fiscal Year 2022



Type of Crime

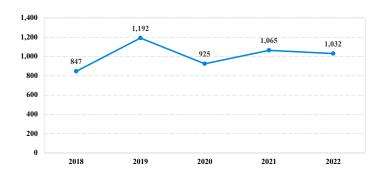


### Sentence Imposed Relative to the Guideline Range

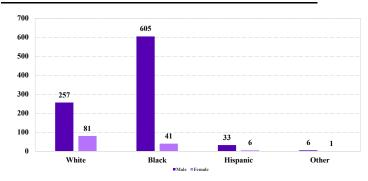


## SENTENCING INFORMATION BY TYPE OF CRIME

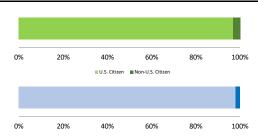
### **Number of Federal Offenders Over Time**



#### Race and Gender



### Citizenship, Guilty Pleas, and Trials



			Drug Trafficking 312	Firearms 435	Fraud/Theft /Embezzle 75	Plea Inai		Money	
_	TOTAL 1,032	Immigration 10				Robbery 32	Child Porn 52	Laundering 9	All Other 107
Mean Sentence (months)	60	7	68	44	20	140	82	148	93
Median Sentence (months)	42	6	60	36	12	130	60	60	33
IMPRISONMENT									
<b>Total Receiving Imprisonment</b>	949	10	294	416	57	32	52	7	81
Prison Only	932	10	293	411	54	30	50	7	77
Up to 12 Months	67	9	14	21	15	1	0	0	7
13 to 60 Months	533	1	150	289	35	2	26	3	27
61 to 120 Months	234	0	93	94	3	10	20	0	14
Over 120 Months	98	0	36	7	1	17	4	4	29
Prison and Alternatives	17	0	1	5	3	2	2	0	4
PROBATION									
<b>Total Receiving Probation</b>	83	0	18	19	18	0	0	2	26
Probation Only	72	0	16	14	16	0	0	2	24
Probation and Alternatives	11	0	2	5	2	0	0	0	2
FINE ONLY	0	0	0	0	0	0	0	0	0

Cases with indeterminable sentence terms are excluded from the calculation of the Mean Sentence or Median Sentence category. Sentences greater than 470 months and probation were included in the sentence average computations as 470 months and zero months, respectively. Cases in the Total Receiving Imprisonment, Total Receiving Probation, and Fine Only categories total 100 percent of all cases. Cases missing information required for a specific analysis were excluded from that analysis. Descriptions of variables used in this analysis are provided in Appendix A.