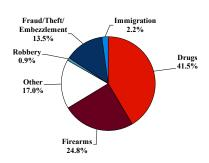
District at a Glance

Western District of Louisiana

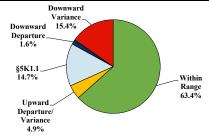
Fiscal Year 2022



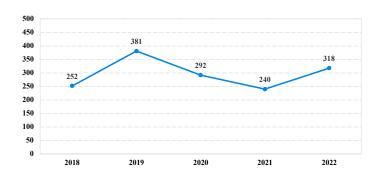
Type of Crime



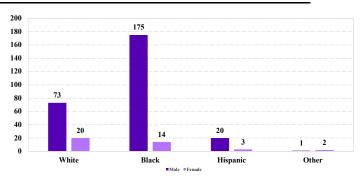
Sentence Imposed Relative to the Guideline Range



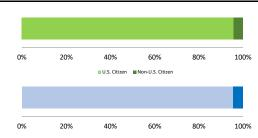
Number of Federal Offenders Over Time



Race and Gender



Citizenship, Guilty Pleas, and Trials



SENTENCING INFORMATION BY TYPE OF CRIME

			Drug		Fraud/Theft	■ Plea ■ Trial		Money	
_	TOTAL 318	Immigration 7		Firearms 79	/Embezzle	Robbery 3	Child Porn 6	Laundering 3	All Other 51
Mean Sentence (months)	88	15	121	65	19	119	90	42	112
Median Sentence (months)	62	16	112	52	6	124	75	60	30
IMPRISONMENT									
Total Receiving Imprisonment	275	6	124	76	24	3	6	2	34
Prison Only	274	6	124	76	24	3	6	2	33
Up to 12 Months	16	2	4	2	6	0	1	0	1
13 to 60 Months	99	4	24	40	17	1	1	1	11
61 to 120 Months	89	0	53	29	0	0	2	1	4
Over 120 Months	70	0	43	5	1	2	2	0	17
Prison and Alternatives	1	0	0	0	0	0	0	0	1
PROBATION									
Total Receiving Probation	33	1	2	3	17	0	0	1	9
Probation Only	33	1	2	3	17	0	0	1	9
Probation and Alternatives	0	0	0	0	0	0	0	0	0
FINE ONLY	10	0	0	0	2	0	0	0	8

Cases with indeterminable sentence terms are excluded from the calculation of the Mean Sentence or Median Sentence category. Sentences greater than 470 months and probation were included in the sentence average computations as 470 months and zero months, respectively. Cases in the Total Receiving Imprisonment, Total Receiving Probation, and Fine Only categories total 100 percent of all cases. Cases missing information required for a specific analysis were excluded from that analysis. Descriptions of variables used in this analysis are provided in Appendix A.