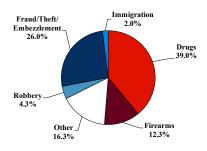
# District at a Glance

## **Eastern District of Louisiana**

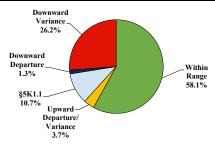
### Fiscal Year 2022



Type of Crime

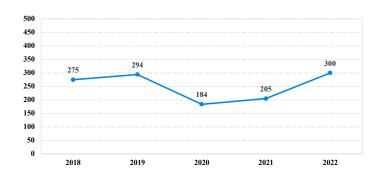


#### Sentence Imposed Relative to the Guideline Range

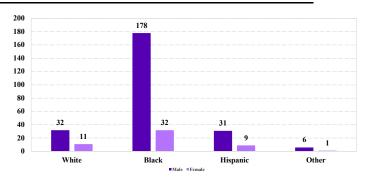


#### SENTENCING INFORMATION BY TYPE OF CRIME

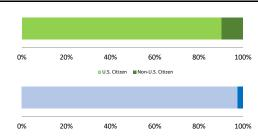
#### **Number of Federal Offenders Over Time**



#### Race and Gender



#### Citizenship, Guilty Pleas, and Trials



			Drug		Fraud/Theft	The Thu		Money	
	TOTAL	Immigration	Trafficking	Firearms	/Embezzle	Robbery	Child Porn	Laundering	All Other
	300	6	117	37	78	13	5	3	41
Mean Sentence (months)	69	16	100	71	12	136	122	40	69
Median Sentence (months)	51	1	87	60	1	125	135	12	30
IMPRISONMENT									
<b>Total Receiving Imprisonment</b>	237	4	116	36	34	13	4	2	28
Prison Only	233	4	114	35	33	13	4	2	28
Up to 12 Months	17	3	1	0	11	0	0	0	2
13 to 60 Months	90	0	31	17	18	5	0	1	18
61 to 120 Months	77	1	53	15	4	1	0	1	2
Over 120 Months	49	0	29	3	0	7	4	0	6
Prison and Alternatives	4	0	2	1	1	0	0	0	0
PROBATION									
<b>Total Receiving Probation</b>	63	2	1	1	44	0	1	1	13
Probation Only	48	1	0	0	36	0	1	0	10
Probation and Alternatives	15	1	1	1	8	0	0	1	3
FINE ONLY	0	0	0	0	0	0	0	0	0

Cases with indeterminable sentence terms are excluded from the calculation of the Mean Sentence or Median Sentence category. Sentences greater than 470 months and probation were included in the sentence average computations as 470 months and zero months, respectively. Cases in the Total Receiving Imprisonment, Total Receiving Probation, and Fine Only categories total 100 percent of all cases. Cases missing information required for a specific analysis were excluded from that analysis. Descriptions of variables used in this analysis are provided in Appendix A.