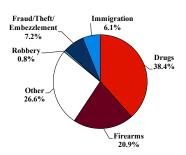
## District at a Glance

# Western District of Kentucky

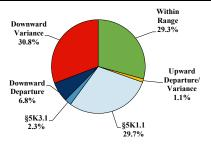
### Fiscal Year 2022



#### Type of Crime

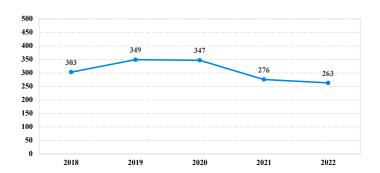


#### Sentence Imposed Relative to the Guideline Range

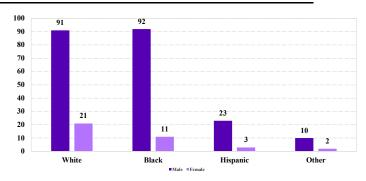


#### SENTENCING INFORMATION BY TYPE OF CRIME

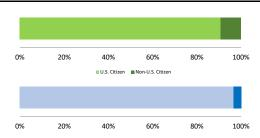
#### **Number of Federal Offenders Over Time**



#### Race and Gender



#### Citizenship, Guilty Pleas, and Trials



			Drug		Fraud/Theft	Piea Inai		Money	
_	TOTAL	Immigration	Trafficking	Firearms	/Embezzle	Robbery	Child Porn	Laundering	All Other
	263	16	99	55	19	2	15	15	42
Mean Sentence (months)	68	6	88	42	13		108	34	100
Median Sentence (months)	44	4	96	33	6		70	12	17
IMPRISONMENT									
<b>Total Receiving Imprisonment</b>	223	13	94	48	15	2	15	10	26
Prison Only	220	13	94	48	14	2	15	9	25
Up to 12 Months	30	10	7	4	6	0	0	2	1
13 to 60 Months	85	3	25	32	7	1	7	4	6
61 to 120 Months	55	0	34	10	1	0	4	1	5
Over 120 Months	50	0	28	2	0	1	4	2	13
Prison and Alternatives	3	0	0	0	1	0	0	1	1
PROBATION									
<b>Total Receiving Probation</b>	36	3	5	7	4	0	0	5	12
Probation Only	32	3	5	7	3	0	0	3	11
Probation and Alternatives	4	0	0	0	1	0	0	2	1
FINE ONLY	4	0	0	0	0	0	0	0	4

Cases with indeterminable sentence terms are excluded from the calculation of the Mean Sentence or Median Sentence category. Sentences greater than 470 months and probation were included in the sentence average computations as 470 months and zero months, respectively. Cases in the Total Receiving Imprisonment, Total Receiving Probation, and Fine Only categories total 100 percent of all cases. Cases missing information required for a specific analysis were excluded from that analysis. Descriptions of variables used in this analysis are provided in Appendix A.