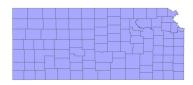
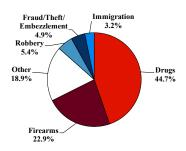
# District at a Glance

## **District of Kansas**

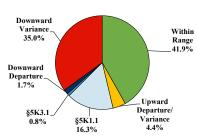
## Fiscal Year 2022



Type of Crime

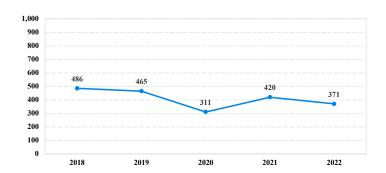


## Sentence Imposed Relative to the Guideline Range

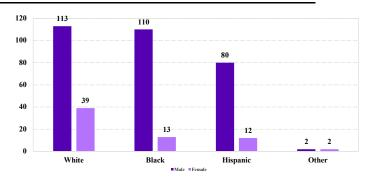


## SENTENCING INFORMATION BY TYPE OF CRIME

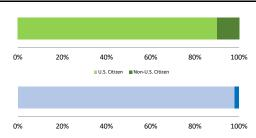
### **Number of Federal Offenders Over Time**



#### Race and Gender



### Citizenship, Guilty Pleas, and Trials



			Drug		Fraud/Theft	Plea Inai		Money	
_	TOTAL	Immigration	Trafficking	Firearms	/Embezzle	Robbery	Child Porn	Laundering	All Other
	371	12	161	85	18	20	13	4	58
Mean Sentence (months)	55	14	74	42	15	97	90	0	25
Median Sentence (months)	36	14	60	37	0	78	97	0	9
IMPRISONMENT									
<b>Total Receiving Imprisonment</b>	315	12	142	80	11	20	12	1	37
Prison Only	312	12	141	79	11	20	12	1	36
Up to 12 Months	35	6	10	4	3	0	0	1	11
13 to 60 Months	169	6	63	62	7	8	1	0	22
61 to 120 Months	70	0	40	13	1	8	8	0	0
Over 120 Months	38	0	28	0	0	4	3	0	3
Prison and Alternatives	3	0	1	1	0	0	0	0	1
PROBATION									
<b>Total Receiving Probation</b>	50	0	19	5	6	0	1	3	16
Probation Only	44	0	17	3	6	0	1	3	14
Probation and Alternatives	6	0	2	2	0	0	0	0	2
FINE ONLY	6	0	0	0	1	0	0	0	5

Cases with indeterminable sentence terms are excluded from the calculation of the Mean Sentence or Median Sentence category. Sentences greater than 470 months and probation were included in the sentence average computations as 470 months and zero months, respectively. Cases in the Total Receiving Imprisonment, Total Receiving Probation, and Fine Only categories total 100 percent of all cases. Cases missing information required for a specific analysis were excluded from that analysis. Descriptions of variables used in this analysis are provided in Appendix A.