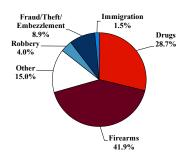
# District at a Glance

## Northern District of Indiana

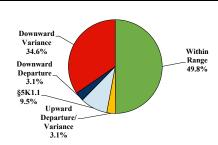
### Fiscal Year 2022



Type of Crime

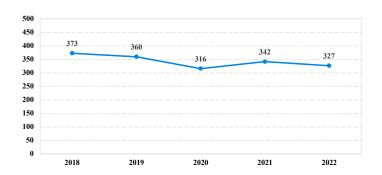


#### Sentence Imposed Relative to the Guideline Range

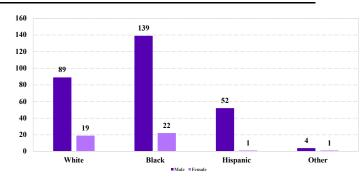


#### SENTENCING INFORMATION BY TYPE OF CRIME

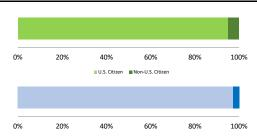
#### **Number of Federal Offenders Over Time**



#### Race and Gender



#### Citizenship, Guilty Pleas, and Trials



			Drug		Fraud/Theft	The Thu		Money	
_	TOTAL 327	Immigration 5	Trafficking 94	Firearms	/Embezzle 29	Robbery 13	Child Porn 10	Laundering 0	All Other
Mean Sentence (months)	79	19	104	45	19	122	124		166
Median Sentence (months)	46	24	87	33	8	121	91		180
IMPRISONMENT									
<b>Total Receiving Imprisonment</b>	278	5	90	112	15	13	10	0	33
Prison Only	269	5	88	110	13	13	10	0	30
Up to 12 Months	11	1	2	6	2	0	0	0	0
13 to 60 Months	128	4	31	73	9	4	2	0	5
61 to 120 Months	56	0	22	25	1	2	5	0	1
Over 120 Months	74	0	33	6	1	7	3	0	24
Prison and Alternatives	9	0	2	2	2	0	0	0	3
PROBATION									
<b>Total Receiving Probation</b>	49	0	4	25	14	0	0	0	6
Probation Only	24	0	1	11	9	0	0	0	3
Probation and Alternatives	25	0	3	14	5	0	0	0	3
FINE ONLY	0	0	0	0	0	0	0	0	0

Cases with indeterminable sentence terms are excluded from the calculation of the Mean Sentence or Median Sentence category. Sentences greater than 470 months and probation were included in the sentence average computations as 470 months and zero months, respectively. Cases in the Total Receiving Imprisonment, Total Receiving Probation, and Fine Only categories total 100 percent of all cases. Cases missing information required for a specific analysis were excluded from that analysis. Descriptions of variables used in this analysis are provided in Appendix A.