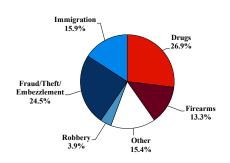
District at a Glance

Southern District of Florida

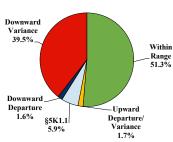
Fiscal Year 2022



Type of Crime

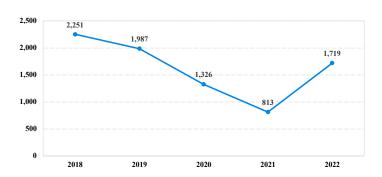


Sentence Imposed Relative to the Guideline Range



SENTENCING INFORMATION BY TYPE OF CRIME

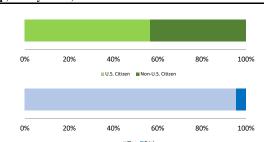
Number of Federal Offenders Over Time



Black

Citizenship, Guilty Pleas, and Trials

White



Hispanic

Other

			Drug		Fraud/Theft	Piea Inai		Money	
_	TOTAL	Immigration	Trafficking	Firearms	/Embezzle	Robbery	Child Porn	Laundering	All Other
	1,719	273	462	229	422	67	38	61	167
Mean Sentence (months)	60	11	84	65	33	109	144	51	101
Median Sentence (months)	36	6	75	51	24	96	99	36	30
IMPRISONMENT									
Total Receiving Imprisonment	1,617	259	455	222	373	67	38	55	148
Prison Only	1,555	258	441	215	347	66	38	52	138
Up to 12 Months	246	172	19	5	29	1	0	3	17
13 to 60 Months	738	83	144	126	269	18	7	34	57
61 to 120 Months	363	3	193	63	39	23	18	8	16
Over 120 Months	208	0	85	21	10	24	13	7	48
Prison and Alternatives	62	1	14	7	26	1	0	3	10
PROBATION									
Total Receiving Probation	102	14	7	7	49	0	0	6	19
Probation Only	50	9	4	4	22	0	0	0	11
Probation and Alternatives	52	5	3	3	27	0	0	6	8
FINE ONLY	0	0	0	0	0	0	0	0	0

Cases with indeterminable sentence terms are excluded from the calculation of the Mean Sentence or Median Sentence category. Sentences greater than 470 months and probation were included in the sentence average computations as 470 months and zero months, respectively. Cases in the Total Receiving Imprisonment, Total Receiving Probation, and Fine Only categories total 100 percent of all cases. Cases missing information required for a specific analysis were excluded from that analysis. Descriptions of variables used in this analysis are provided in Appendix A.