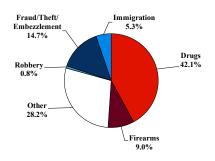
# District at a Glance

## **Northern District of Florida**

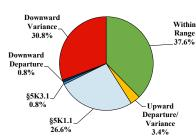
### Fiscal Year 2022



#### Type of Crime

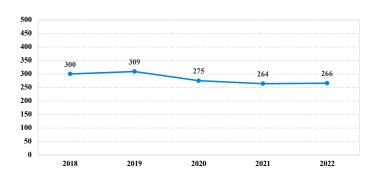


#### Sentence Imposed Relative to the Guideline Range

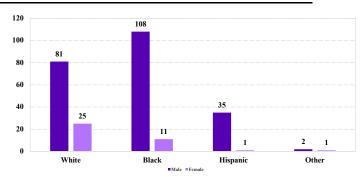


#### SENTENCING INFORMATION BY TYPE OF CRIME

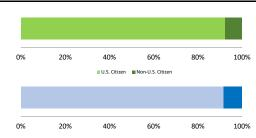
#### **Number of Federal Offenders Over Time**



#### Race and Gender



#### Citizenship, Guilty Pleas, and Trials



			Drug Trafficking	Firearms 24	Fraud/Theft /Embezzle	Plea Inai		Money	
_	TOTAL 266	Immigration 14				Robbery 2	Child Porn 12	Laundering 3	All Other 69
Mean Sentence (months)	83	6	91	108	31		145	216	85
Median Sentence (months)	48	6	72	69	24		87	168	24
IMPRISONMENT									
<b>Total Receiving Imprisonment</b>	240	14	100	23	31	2	12	3	55
Prison Only	233	14	98	23	29	2	12	3	52
Up to 12 Months	43	12	10	0	5	0	0	0	16
13 to 60 Months	77	2	33	9	19	0	1	0	13
61 to 120 Months	57	0	31	8	4	0	7	1	6
Over 120 Months	56	0	24	6	1	2	4	2	17
Prison and Alternatives	7	0	2	0	2	0	0	0	3
PROBATION									
<b>Total Receiving Probation</b>	25	0	3	1	8	0	0	0	13
Probation Only	22	0	3	0	7	0	0	0	12
Probation and Alternatives	3	0	0	1	1	0	0	0	1
FINE ONLY	1	0	0	0	0	0	0	0	1

Cases with indeterminable sentence terms are excluded from the calculation of the Mean Sentence or Median Sentence category. Sentences greater than 470 months and probation were included in the sentence average computations as 470 months and zero months, respectively. Cases in the Total Receiving Imprisonment, Total Receiving Probation, and Fine Only categories total 100 percent of all cases. Cases missing information required for a specific analysis were excluded from that analysis. Descriptions of variables used in this analysis are provided in Appendix A.