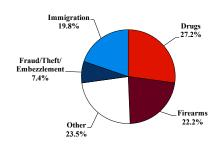
District at a Glance

District of Delaware

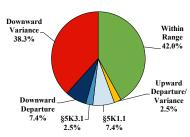
Fiscal Year 2022



Type of Crime

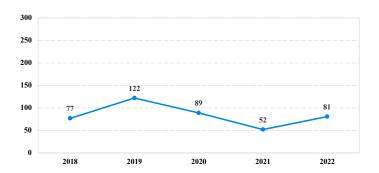


Sentence Imposed Relative to the Guideline Range

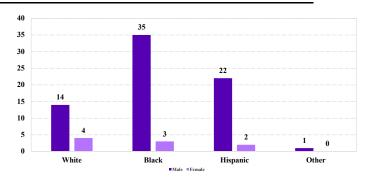


SENTENCING INFORMATION BY TYPE OF CRIME

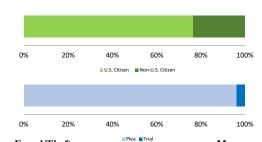
Number of Federal Offenders Over Time



Race and Gender



Citizenship, Guilty Pleas, and Trials



			Drug		Fraud/Theft	The Thu		Money	
_	TOTAL 81	Immigration 16	Trafficking 22	Firearms 18	/Embezzle	Robbery 0	Child Porn 2	Laundering 2	All Other 15
Mean Sentence (months)	64	8	76	53	14				146
Median Sentence (months)	36	5	65	53	6				135
IMPRISONMENT									
Total Receiving Imprisonment	76	16	21	17	3	0	2	2	15
Prison Only	75	16	21	16	3	0	2	2	15
Up to 12 Months	22	13	1	1	1	0	0	0	6
13 to 60 Months	26	3	9	9	2	0	1	2	0
61 to 120 Months	16	0	9	5	0	0	1	0	1
Over 120 Months	11	0	2	1	0	0	0	0	8
Prison and Alternatives	1	0	0	1	0	0	0	0	0
PROBATION									
Total Receiving Probation	5	0	1	1	3	0	0	0	0
Probation Only	3	0	1	1	1	0	0	0	0
Probation and Alternatives	2	0	0	0	2	0	0	0	0
FINE ONLY	0	0	0	0	0	0	0	0	0

Cases with indeterminable sentence terms are excluded from the calculation of the Mean Sentence or Median Sentence category. Sentences greater than 470 months and probation were included in the sentence average computations as 470 months and zero months, respectively. Cases in the Total Receiving Imprisonment, Total Receiving Probation, and Fine Only categories total 100 percent of all cases. Cases missing information required for a specific analysis were excluded from that analysis. Descriptions of variables used in this analysis are provided in Appendix A.