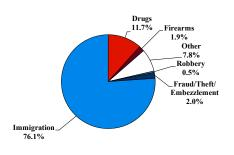
District at a Glance

District of Arizona

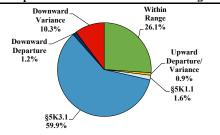
Fiscal Year 2022



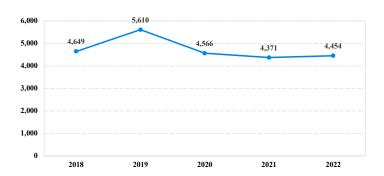
Type of Crime



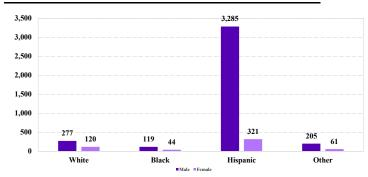
Sentence Imposed Relative to the Guideline Range



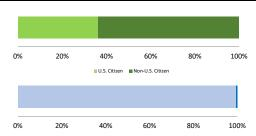
Number of Federal Offenders Over Time



Race and Gender



Citizenship, Guilty Pleas, and Trials



SENTENCING INFORMATION BY TYPE OF CRIME

SERVIER CONVENTION		or entivie	Drug Trafficking	Firearms 84	Fraud/Theft /Embezzle	■ Plea ■ Trial		Money	
_	TOTAL 4,454	Immigration 3,391				Robbery 21	Child Porn 21	Laundering 31	All Other
Mean Sentence (months)	16	9	28	26	13	78	95	41	50
Median Sentence (months)	8	6	18	24	2	57	98	6	18
IMPRISONMENT									
Total Receiving Imprisonment	4,067	3,155	483	67	52	20	21	19	250
Prison Only	3,915	3,120	395	64	50	17	21	19	229
Up to 12 Months	2,318	2,107	111	7	18	0	1	4	70
13 to 60 Months	1,456	1,007	241	53	29	10	5	9	102
61 to 120 Months	86	6	36	4	2	3	11	2	22
Over 120 Months	55	0	7	0	1	4	4	4	35
Prison and Alternatives	152	35	88	3	2	3	0	0	21
PROBATION									
Total Receiving Probation	382	236	24	17	38	1	0	12	54
Probation Only	361	222	22	16	37	1	0	10	53
Probation and Alternatives	21	14	2	1	1	0	0	2	1
FINE ONLY	5	0	2	0	1	0	0	0	2

Cases with indeterminable sentence terms are excluded from the calculation of the Mean Sentence or Median Sentence category. Sentences greater than 470 months and probation were included in the sentence average computations as 470 months and zero months, respectively. Cases in the Total Receiving Imprisonment, Total Receiving Probation, and Fine Only categories total 100 percent of all cases. Cases missing information required for a specific analysis were excluded from that analysis. Descriptions of variables used in this analysis are provided in Appendix A.