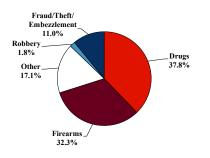
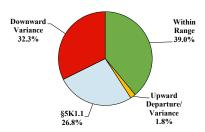
District at a Glance Middle District of Alabama Fiscal Year 2022

Type of Crime

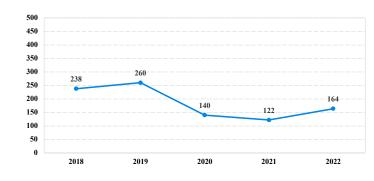


Sentence Imposed Relative to the Guideline Range

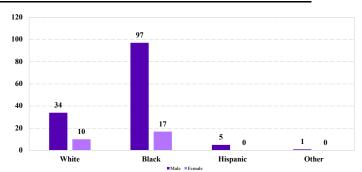


SENTENCING INFORMATION BY TYPE OF CRIME

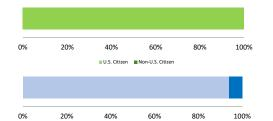
Number of Federal Offenders Over Time



Race and Gender



Citizenship, Guilty Pleas, and Trials



SERVIE CITO INFORMATION			Drug		Fraud/Theft	Plea Trial		Money	
	TOTAL 164	Immigration 0	0	Firearms 53	/Embezzle 18	Robbery 3	Child Porn 1		All Other 31
Mean Sentence (months)	79		82	57	20	163			130
Median Sentence (months)	46		70	46	15	92			37
IMPRISONMENT									
Total Receiving Imprisonment	132	0	45	48	14	3	1	0	21
Prison Only	128	0	45	46	12	3	1	0	21
Up to 12 Months	9	0	1	2	3	0	0	0	3
13 to 60 Months	52	0	13	27	8	1	0	0	3
61 to 120 Months	36	0	16	13	1	1	0	0	5
Over 120 Months	31	0	15	4	0	1	1	0	10
Prison and Alternatives	4	0	0	2	2	0	0	0	0
PROBATION									
Total Receiving Probation	32	0	13	5	4	0	0	0	10
Probation Only	31	0	13	5	4	0	0	0	9
Probation and Alternatives	1	0	0	0	0	0	0	0	1
FINE ONLY	0	0	0	0	0	0	0	0	0

Cases with indeterminable sentence terms are excluded from the calculation of the Mean Sentence or Median Sentence category. Sentences greater than 470 months and probation were included in the sentence average computations as 470 months and zero months, respectively. Cases in the Total Receiving Imprisonment, Total Receiving Probation, and Fine Only categories total 100 percent of all cases. Cases missing information required for a specific analysis were excluded from that analysis. Descriptions of variables used in this analysis are provided in Appendix A.

SOURCE: U.S. Sentencing Commission, 2018 - 2022 Datafiles, USSCFY18 - USSCFY22.