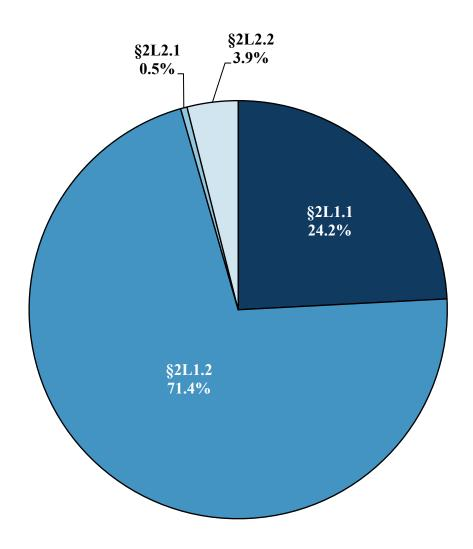
Figure I-1

DISTRIBUTION OF IMMIGRATION OFFENDERS
BY GUIDELINE<sup>1</sup>
Fiscal Year 2022



<sup>&</sup>lt;sup>1</sup> Of the 64,142 cases, 16,779 offenders were sentenced under §§2L1.1 (Alien Smuggling), 2L1.2 (Unlawful Entering or Remaining in the United States), 2L2.1 (Trafficking in Immigration Documents, or Making False or Fraudulent Immigration Statements), or 2L2.2 (Acquiring Fraudulent Immigration Documents). Descriptions of variables used in this figure are provided in Appendix A.

Table I-1

RACE OF IMMIGRATION OFFENDERS<sup>1</sup>
Fiscal Year 2022

		WHITE		BLA	CK	HISPA	ANIC	OTHER		
GUIDELINE	TOTAL	N	%	N	%	N	%	N	%	
TOTAL	16,709	524	3.1	338	2.0	15,680	93.8	167	1.0	
§2L1.1	4,053	430	10.6	254	6.3	3,276	80.8	93	2.3	
§2L1.2	11,913	60	0.5	50	0.4	11,795	99.0	8	0.1	
§2L2.1	84	12	14.3	7	8.3	44	52.4	21	25.0	
§2L2.2	659	22	3.3	27	4.1	565	85.7	45	6.8	

Of the 64,142 cases, 16,779 offenders were sentenced under §§2L1.1 (Alien Smuggling), 2L1.2 (Unlawful Entering or Remaining in the United States), 2L2.1 (Trafficking in Immigration Documents, or Making False or Fraudulent Immigration Statements), or 2L2.2 (Acquiring Fraudulent Immigration Documents). Of these 16,779 offenders, 70 were excluded due to missing information on offender's race. Descriptions of variables used in this table are provided in Appendix A.

Table I-2

GENDER OF IMMIGRATION OFFENDERS<sup>1</sup>

Fiscal Year 2022

		MALE		FEMALE		
GUIDELINE	TOTAL	N	%	N	%	
TOTAL	16,775	15,271	91.0	1,504	9.0	
§2L1.1	4,056	3,095	76.3	961	23.7	
§2L1.2	11,974	11,684	97.6	290	2.4	
§2L2.1	84	49	58.3	35	41.7	
§2L2.2	661	443	67.0	218	33.0	

<sup>&</sup>lt;sup>1</sup> Of the 64,142 cases, 16,779 offenders were sentenced under §§2L1.1 (Alien Smuggling), 2L1.2 (Unlawful Entering or Remaining in the United States), 2L2.1 (Trafficking in Immigration Documents, or Making False or Fraudulent Immigration Statements), or 2L2.2 (Acquiring Fraudulent Immigration Documents). Of these 16,779 offenders, four were excluded due to missing information on offender's gender. Descriptions of variables used in this table are provided in Appendix A.

Table I-3

AGE OF IMMIGRATION OFFENDERS<sup>1</sup>
Fiscal Year 2022

	_	Under	21	21 to	25	26 to	26 to 30 31 to 35		36 to 40 41 to 50		50	51 to 60		Over 60			
GUIDELINE	TOTAL	N	%	N	%	N	%	N	%	N	%	N	%	N	%	N	%
TOTAL	16,779	491	2.9	1,863	11.1	2,464	14.7	3,023	18.0	2,989	17.8	4,259	25.4	1,408	8.4	282	1.7
§2L1.1	4,056	377	9.3	973	24.0	734	18.1	586	14.4	472	11.6	595	14.7	258	6.4	61	1.5
§2L1.2	11,978	69	0.6	771	6.4	1,582	13.2	2,329	19.4	2,432	20.3	3,519	29.4	1,085	9.1	191	1.6
§2L2.1	84	0	0.0	3	3.6	22	26.2	14	16.7	12	14.3	16	19.0	10	11.9	7	8.3
§2L2.2	661	45	6.8	116	17.5	126	19.1	94	14.2	73	11.0	129	19.5	55	8.3	23	3.5

<sup>&</sup>lt;sup>1</sup> Of the 64,142 cases, 16,779 offenders were sentenced under §§2L1.1 (Alien Smuggling), 2L1.2 (Unlawful Entering or Remaining in the United States), 2L2.1 (Trafficking in Immigration Documents, or Making False or Fraudulent Immigration Statements), or 2L2.2 (Acquiring Fraudulent Immigration Documents). Descriptions of variables used in this table are provided in Appendix A.

Table I-4

CITIZENSHIP OF IMMIGRATION OFFENDERS<sup>1</sup>

Fiscal Year 2022

	_	U.S. CITIZEN		NON-U CITIZ		Resident/ Legal Alien	Illegal Alien	Extradited Alien	Alien Status Unknown	
GUIDELINE	TOTAL	N	%	N	%	N	N	N	N	
TOTAL	16,779	3,096	18.5	13,683	81.5	279	13,365	1	38	
§2L1.1	4,056	2,992	73.8	1,064	26.2	212	837	0	15	
§2L1.2	11,978	0	0.0	11,978	100.0	26	11,939	0	13	
§2L2.1	84	58	69.0	26	31.0	10	14	1	1	
§2L2.2	661	46	7.0	615	93.0	31	575	0	9	

<sup>&</sup>lt;sup>1</sup> Of the 64,142 cases, 16,779 offenders were sentenced under §§2L1.1 (Alien Smuggling), 2L1.2 (Unlawful Entering or Remaining in the United States), 2L2.1 (Trafficking in Immigration Documents, or Making False or Fraudulent Immigration Statements), or 2L2.2 (Acquiring Fraudulent Immigration Documents). Descriptions of variables used in this table are provided in Appendix A.

Table I-5

CRIMINAL HISTORY CATEGORY AND CITIZENSHIP OF IMMIGRATION OFFENDERS<sup>1</sup>
Fiscal Year 2022

		Tot	al	<b>§2</b> L	1.1	<b>§2</b> L:	1.2	<b>§2</b> L2	2.1	<b>§2</b> L2	2.2
СНС	•	N	%	N	%	N	%	N	%	N	%
	Total	5,875	100.0	2,479	100.0	2,739	100.0	58	100.0	599	100.0
I	U.S. Citizen	1,662	28.3	1,597	64.4	0	0.0	35	60.3	30	5.0
	Non-U.S. Citizen	4,213	71.7	882	35.6	2,739	100.0	23	39.7	569	95.0
	Total	3,956	100.0	483	100.0	3,431	100.0	11	100.0	31	100.0
II	U.S. Citizen	408	10.3	392	81.2	0	0.0	9	81.8	7	22.6
	Non-U.S. Citizen	3,548	89.7	91	18.8	3,431	100.0	2	18.2	24	77.4
	Total	3,879	100.0	523	100.0	3,332	100.0	6	100.0	18	100.0
III	U.S. Citizen	476	12.3	465	88.9	0	0.0	6	100.0	5	27.8
	Non-U.S. Citizen	3,403	87.7	58	11.1	3,332	100.0	0	0.0	13	72.2
	Total	1,766	100.0	292	100.0	1,467	100.0	2	100.0	5	100.0
IV	U.S. Citizen	273	15.5	270	92.5	0	0.0	2	100.0	1	20.0
	Non-U.S. Citizen	1,493	84.5	22	7.5	1,467	100.0	0	0.0	4	80.0
	Total	815	100.0	147	100.0	660	100.0	4	100.0	4	100.0
V	U.S. Citizen	145	17.8	141	95.9	0	0.0	3	75.0	1	25.0
	Non-U.S. Citizen	670	82.2	6	4.1	660	100.0	1	25.0	3	75.0
	Total	488	100.0	132	100.0	349	100.0	3	100.0	4	100.0
VI	U.S. Citizen	132	27.0	127	96.2	0	0.0	3	100.0	2	50.0
	Non-U.S. Citizen	356	73.0	5	3.8	349	100.0	0	0.0	2	50.0

Of the 64,142 cases, 16,779 offenders were sentenced under §§2L1.1 (Alien Smuggling), 2L1.2 (Unlawful Entering or Remaining in the United States), 2L2.1 (Trafficking in Immigration Documents, or Making False or Fraudulent Immigration Statements), or 2L2.2 (Acquiring Fraudulent Immigration Documents). Descriptions of variables used in this table are provided in Appendix A.

Table I-6

EDUCATION OF IMMIGRATION OFFENDERS<sup>1</sup>
Fiscal Year 2022

		LESS THAN HIGH SCHOOL GRADUATE		HIGH SCHOO GRADU	OL	SOM COLLI		COLLEGE GRADUATE		
GUIDELINE	TOTAL	N	%	N	%	N	%	N	%	
TOTAL	16,125	11,898	73.8	2,995	18.6	1,043	6.5	189	1.2	
§2L1.1	4,046	1,940	47.9	1,413	34.9	640	15.8	53	1.3	
§2L1.2	11,362	9,562	84.2	1,410	12.4	317	2.8	73	0.6	
§2L2.1	83	26	31.3	35	42.2	10	12.0	12	14.5	
§2L2.2	634	370	58.4	137	21.6	76	12.0	51	8.0	

<sup>&</sup>lt;sup>1</sup> Of the 64,142 cases, 16,779 offenders were sentenced under §§2L1.1 (Alien Smuggling), 2L1.2 (Unlawful Entering or Remaining in the United States), 2L2.1 (Trafficking in Immigration Documents, or Making False or Fraudulent Immigration Statements), or 2L2.2 (Acquiring Fraudulent Immigration Documents). Of these 16,779 offenders, 654 were excluded due to missing information on offender's education. Descriptions of variables used in this table are provided in Appendix A.

Table I-7

SENTENCE IMPOSED RELATIVE TO THE GUIDELINE RANGE FOR IMMIGRATION OFFENDERS<sup>1</sup>
Fiscal Year 2022

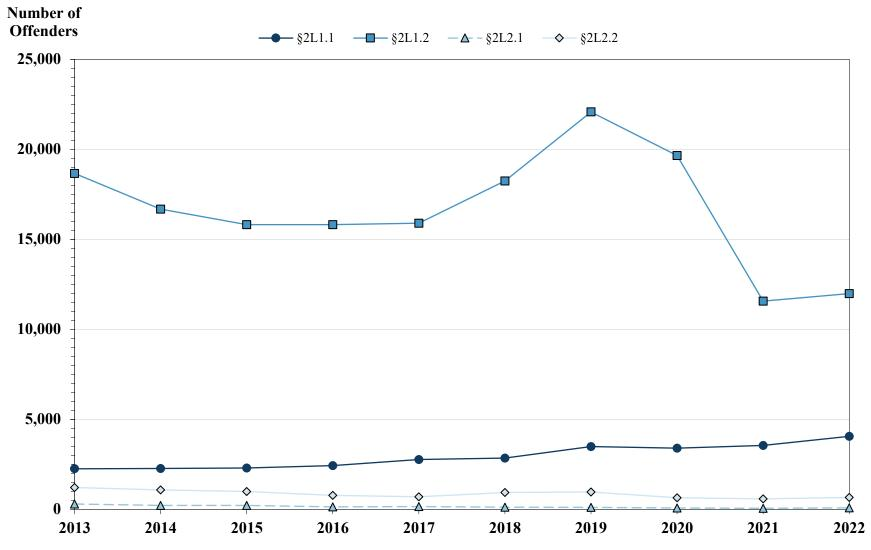
		WITH GUIDE					DEPAR	TURE					
		RANGE		UPWARD		§5K1	.1	§5K3.1		DOWNWARD		VARIANCE	
GUIDELINE	TOTAL	N	%	N	%	N	%	N	%	N	%	N	%
TOTAL	16,759	8,758	52.3	23	0.1	203	1.2	4,763	28.4	876	5.2	2,136	12.7
§2L1.1	4,052	1,559	38.5	1	0.0	126	3.1	1,634	40.3	106	2.6	626	15.4
§2L1.2	11,963	6,631	55.4	22	0.2	34	0.3	3,123	26.1	747	6.2	1,406	11.8
§2L2.1	84	22	26.2	0	0.0	41	48.8	0	0.0	0	0.0	21	25.0
§2L2.2	660	546	82.7	0	0.0	2	0.3	6	0.9	23	3.5	83	12.6

Of the 64,142 cases, 16,779 offenders were sentenced under §§2L1.1 (Alien Smuggling), 2L1.2 (Unlawful Entering or Remaining in the United States), 2L2.1 (Trafficking in Immigration Documents, or Making False or Fraudulent Immigration Statements), or 2L2.2 (Acquiring Fraudulent Immigration Documents). Of these 16,779 offenders, 20 were excluded because information was missing from the submitted documents that prevented the comparison of the sentence and the guideline range. Descriptions of variables used in this table are provided in Appendix A.

Figure I-2

NUMBER OF IMMIGRATION OFFENDERS OVER TIME<sup>1</sup>

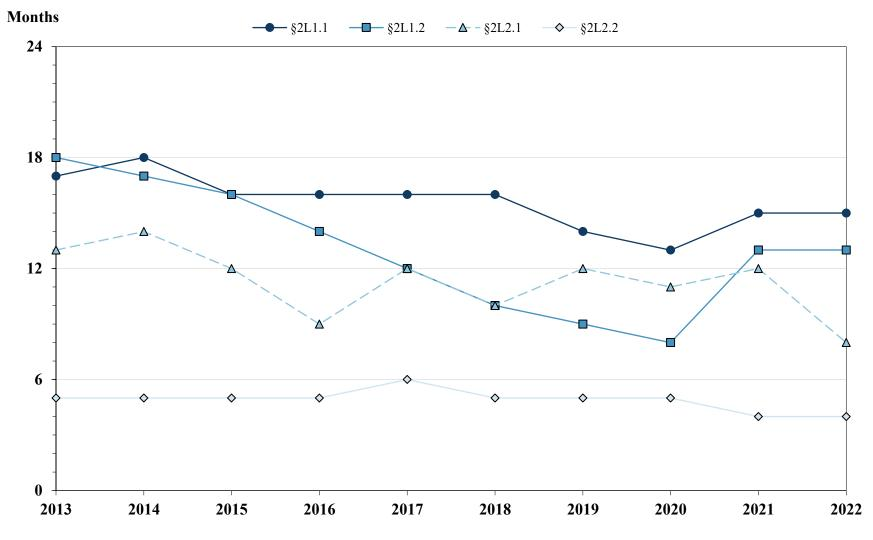
Fiscal Years 2013 - 2022



<sup>&</sup>lt;sup>1</sup> Only offenders sentenced under §§2L1.1 (Alien Smuggling), 2L1.2 (Unlawful Entering or Remaining in the United States), 2L2.1 (Trafficking in Immigration Documents, or Making False or Fraudulent Immigration Statements), or 2L2.2 (Acquiring Fraudulent Immigration Documents) are depicted in this figure. Descriptions of variables used in this figure are provided in Appendix A.

SOURCE: U.S. Sentencing Commission, 2013 - 2022 Datafiles, USSCFY13 - USSCFY22.

Figure I-3
SENTENCE LENGTH OF IMMIGRATION OFFENDERS OVER TIME<sup>1</sup>
Fiscal Years 2013 - 2022



<sup>&</sup>lt;sup>1</sup> Only offenders sentenced under §§2L1.1 (Alien Smuggling), 2L1.2 (Unlawful Entering or Remaining in the United States), 2L2.1 (Trafficking in Immigration Documents, or Making False or Fraudulent Immigration Statements), or 2L2.2 (Acquiring Fraudulent Immigration Documents) are depicted in this figure. Sentences of 470 months or greater (including life) and probation were included in the sentence average computations as 470 months and zero months, respectively. The information in this figure includes conditions of confinement as described in USSG §5C1.1. Cases missing sentencing information were also excluded. Descriptions of variables used in this figure are provided in Appendix A.