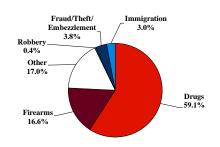
District at a Glance

Northern District of West Virginia

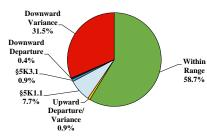
Fiscal Year 2020



Type of Crime

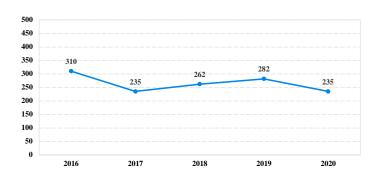


Sentence Imposed Relative to the Guideline Range

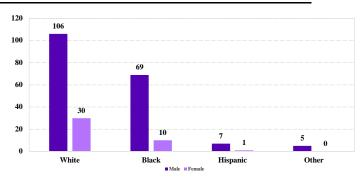


SENTENCING INFORMATION BY TYPE OF CRIME

Number of Federal Offenders Over Time



Race and Gender



Citizenship, Guilty Pleas, and Trials



			Drug		Fraud/Theft	■ Plea ■ Trial		Money	
	TOTAL	Immigration	Trafficking	Firearms	/Embezzle	Robbery	Child Porn	Laundering	All Other
	235	7	139	39	9	1	6	5	29
Mean Sentence (months)	50	2	58	40	11		56	69	47
Median Sentence (months)	24	3	33	33	0		41	72	12
IMPRISONMENT									
Total Receiving Imprisonment	193	7	115	30	4	1	5	5	26
Prison Only	187	7	110	30	4	1	5	5	25
Up to 12 Months	26	7	5	1	2	0	0	0	11
13 to 60 Months	99	0	61	21	1	1	3	1	11
61 to 120 Months	37	0	24	8	1	0	0	3	1
Over 120 Months	25	0	20	0	0	0	2	1	2
Prison and Alternatives	6	0	5	0	0	0	0	0	1
PROBATION									
Total Receiving Probation	42	0	24	9	5	0	1	0	3
Probation Only	34	0	18	7	5	0	1	0	3
Probation and Alternatives	8	0	6	2	0	0	0	0	0
FINE ONLY	0	0	0	0	0	0	0	0	0

Cases with indeterminable sentence terms are excluded from the calculation of the Mean Sentence or Median Sentence category. Sentences greater than 470 months and probation were included in the sentence average computations as 470 months and zero months, respectively. Cases in the Total Receiving Imprisonment, Total Receiving Probation, and Fine Only categories total 100 percent of all cases. Cases missing information required for a specific analysis were excluded from that analysis. Descriptions of variables used in this analysis are provided in Appendix A.