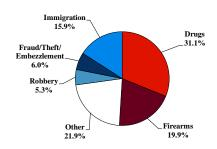
District at a Glance

Western District of Wisconsin

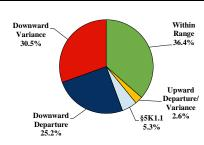
Fiscal Year 2020



Type of Crime

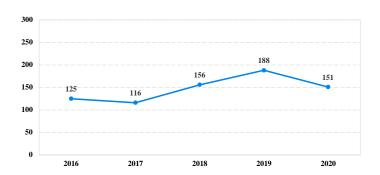


Sentence Imposed Relative to the Guideline Range

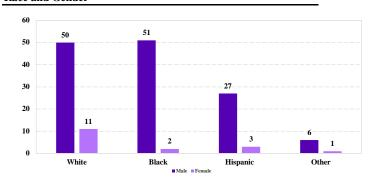


SENTENCING INFORMATION BY TYPE OF CRIME

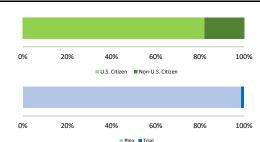
Number of Federal Offenders Over Time



Race and Gender



Citizenship, Guilty Pleas, and Trials



			Drug		Fraud/Theft	Piea Iriai		Money	
_	TOTAL	Immigration	Trafficking	Firearms	/Embezzle	Robbery	Child Porn	Laundering	All Other
	151	24	47	30	9	8	4	1	28
Mean Sentence (months)	51	12	62	38	48	89	158		53
Median Sentence (months)	36	8	66	35	36	96	147		13
IMPRISONMENT									
Total Receiving Imprisonment	138	24	45	26	7	8	4	1	23
Prison Only	135	24	45	26	7	8	4	1	20
Up to 12 Months	28	17	4	2	0	0	0	0	5
13 to 60 Months	58	7	16	19	4	3	0	1	8
61 to 120 Months	35	0	23	4	2	3	1	0	2
Over 120 Months	14	0	2	1	1	2	3	0	5
Prison and Alternatives	3	0	0	0	0	0	0	0	3
PROBATION									
Total Receiving Probation	9	0	2	4	2	0	0	0	1
Probation Only	7	0	2	3	2	0	0	0	0
Probation and Alternatives	2	0	0	1	0	0	0	0	1
FINE ONLY	4	0	0	0	0	0	0	0	4

Cases with indeterminable sentence terms are excluded from the calculation of the Mean Sentence or Median Sentence category. Sentences greater than 470 months and probation were included in the sentence average computations as 470 months and zero months, respectively. Cases in the Total Receiving Imprisonment, Total Receiving Probation, and Fine Only categories total 100 percent of all cases. Cases missing information required for a specific analysis were excluded from that analysis. Descriptions of variables used in this analysis are provided in Appendix A.