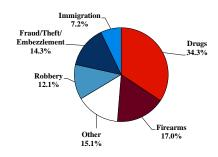
District at a Glance

Eastern District of Wisconsin

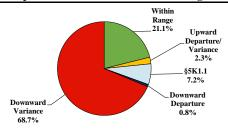
Fiscal Year 2020



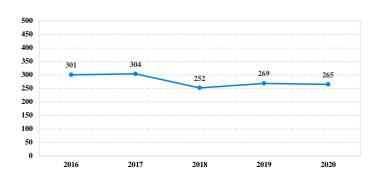
Type of Crime



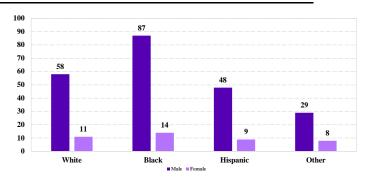
Sentence Imposed Relative to the Guideline Range



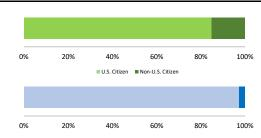
Number of Federal Offenders Over Time



Race and Gender



Citizenship, Guilty Pleas, and Trials



SENTENCING INFORMATION BY TYPE OF CRIME

	.,		Drug		Fraud/Theft	■ Plea ■ Trial		Money	
	TOTAL 265	Immigration 19		Firearms 45	/Embezzle	Robbery 32	Child Porn 4	Laundering 1	All Other 35
Mean Sentence (months)	52	3	59	38	14	112	114		62
Median Sentence (months)	28	3	48	18	7	102	99		24
IMPRISONMENT									
Total Receiving Imprisonment	225	19	78	39	26	30	4	0	29
Prison Only	213	19	72	38	25	29	4	0	26
Up to 12 Months	50	19	8	7	8	2	0	0	6
13 to 60 Months	81	0	27	24	16	4	1	0	9
61 to 120 Months	54	0	28	4	1	13	2	0	6
Over 120 Months	28	0	9	3	0	10	1	0	5
Prison and Alternatives	12	0	6	1	1	1	0	0	3
PROBATION									
Total Receiving Probation	38	0	13	5	11	2	0	1	6
Probation Only	31	0	11	5	9	1	0	0	5
Probation and Alternatives	7	0	2	0	2	1	0	1	1
FINE ONLY	2	0	0	1	1	0	0	0	0

Cases with indeterminable sentence terms are excluded from the calculation of the Mean Sentence or Median Sentence category. Sentences greater than 470 months and probation were included in the sentence average computations as 470 months and zero months, respectively. Cases in the Total Receiving Imprisonment, Total Receiving Probation, and Fine Only categories total 100 percent of all cases. Cases missing information required for a specific analysis were excluded from that analysis. Descriptions of variables used in this analysis are provided in Appendix A.