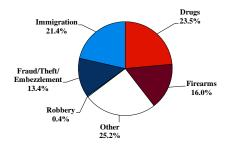
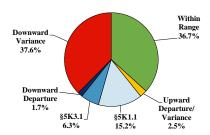
District at a Glance Eastern District of Washington Fiscal Year 2020



Type of Crime

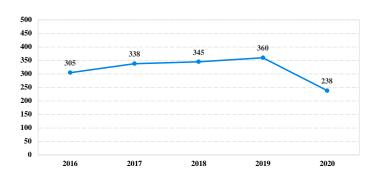


Sentence Imposed Relative to the Guideline Range

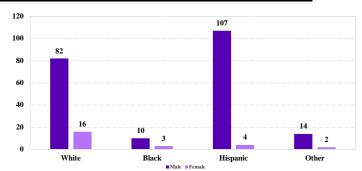


SENTENCING INFORMATION BY TYPE OF CRIME

Number of Federal Offenders Over Time



Race and Gender



Citizenship, Guilty Pleas, and Trials



0%	20%	40%	60%	80%	100%						
Plan Trial											

			Drug	Fraud/Theft	Piea Triai		Money		
	TOTAL	Immigration	Trafficking	Firearms	/Embezzle	Robbery	Child Porn	Laundering	All Other
	238	51	56	38	32	1	15	5	40
Mean Sentence (months)	47	6	78	38	12		97	34	75
Median Sentence (months)	24	2	84	30	8		60	19	24
IMPRISONMENT									
Total Receiving Imprisonment	217	51	53	32	26	1	15	5	34
Prison Only	207	51	52	32	21	1	15	4	31
Up to 12 Months	68	42	2	4	13	0	1	1	5
13 to 60 Months	75	9	16	21	6	1	7	2	13
61 to 120 Months	44	0	26	7	2	0	4	1	4
Over 120 Months	20	0	8	0	0	0	3	0	9
Prison and Alternatives	10	0	1	0	5	0	0	1	3
PROBATION									
Total Receiving Probation	21	0	3	6	6	0	0	0	6
Probation Only	20	0	3	6	6	0	0	0	5
Probation and Alternatives	1	0	0	0	0	0	0	0	1
FINE ONLY	0	0	0	0	0	0	0	0	0

Cases with indeterminable sentence terms are excluded from the calculation of the Mean Sentence or Median Sentence category. Sentences greater than 470 months and probation were included in the sentence average computations as 470 months and zero months, respectively. Cases in the Total Receiving Imprisonment, Total Receiving Probation, and Fine Only categories total 100 percent of all cases. Cases missing information required for a specific analysis were excluded from that analysis. Descriptions of variables used in this analysis are provided in Appendix A.

SOURCE: U.S. Sentencing Commission, 2016 - 2020 Datafiles, USSCFY16 - USSCFY20.