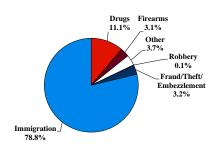
District at a Glance

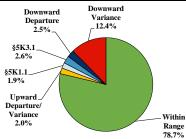
Western District of Texas Fiscal Year 2020



Type of Crime

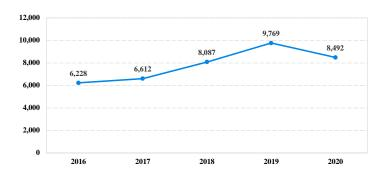


Sentence Imposed Relative to the Guideline Range

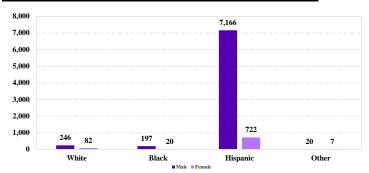


SENTENCING INFORMATION BY TYPE OF CRIME

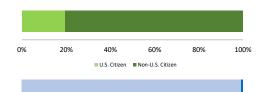
Number of Federal Offenders Over Time



Race and Gender



Citizenship, Guilty Pleas, and Trials



0%		20%	40%	60%	80%	100%
-	1 (771)		Plea	a Trial		-

			Drug		Fraud/Theft			Money	
	TOTAL	Immigration	Trafficking	Firearms	/Embezzle	Robbery	Child Porn	Laundering	All Other
	8,492	6,689	929	261	275	11	30	31	266
Mean Sentence (months)	17	7	69	39	7	120	141	55	41
Median Sentence (months)	5	4	46	36	5	78	84	46	7
IMPRISONMENT									
Total Receiving Imprisonment	7,709	6,101	867	244	214	11	30	29	213
Prison Only	7,562	6,020	828	237	211	10	30	26	200
Up to 12 Months	5,180	4,744	109	19	188	0	0	4	116
13 to 60 Months	1,910	1,256	384	174	19	1	9	14	53
61 to 120 Months	288	19	189	42	4	7	11	6	10
Over 120 Months	184	1	146	2	0	2	10	2	21
Prison and Alternatives	147	81	39	7	3	1	0	3	13
PROBATION									
Total Receiving Probation	777	584	62	17	60	0	0	2	52
Probation Only	693	534	40	15	56	0	0	1	47
Probation and Alternatives	84	50	22	2	4	0	0	1	5
FINE ONLY	6	4	0	0	1	0	0	0	1

Cases with indeterminable sentence terms are excluded from the calculation of the Mean Sentence or Median Sentence category. Sentences greater than 470 months and probation were included in the sentence average computations as 470 months and zero months, respectively. Cases in the Total Receiving Imprisonment, Total Receiving Probation, and Fine Only categories total 100 percent of all cases. Cases missing information required for a specific analysis were excluded from that analysis. Descriptions of variables used in this analysis are provided in Appendix A.

SOURCE: U.S. Sentencing Commission, 2016 - 2020 Datafiles, USSCFY16 - USSCFY20.