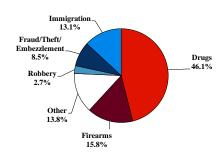
District at a Glance

Northern District of Texas

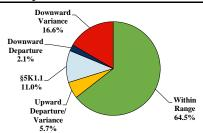
Fiscal Year 2020



Type of Crime

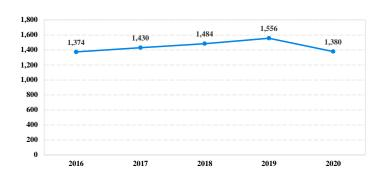


Sentence Imposed Relative to the Guideline Range

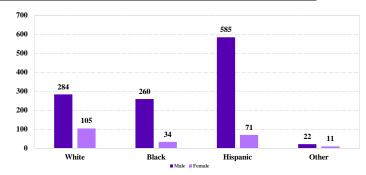


SENTENCING INFORMATION BY TYPE OF CRIME

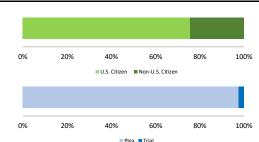
Number of Federal Offenders Over Time



Race and Gender



Citizenship, Guilty Pleas, and Trials



			Drug		Fraud/Theft	Piea Iriai		Money	
	TOTAL	Immigration	Trafficking	Firearms	/Embezzle	Robbery	Child Porn	Laundering	All Other
	1,380	181	634	218	117	37	28	10	155
Mean Sentence (months)	86	25	114	56	29	117	130	73	107
Median Sentence (months)	60	18	103	44	21	78	97	59	36
IMPRISONMENT									
Total Receiving Imprisonment	1,317	181	623	213	83	37	28	10	142
Prison Only	1,315	181	622	212	83	37	28	10	142
Up to 12 Months	113	55	17	6	11	0	0	0	24
13 to 60 Months	578	114	178	144	62	11	4	5	60
61 to 120 Months	306	10	183	50	8	17	14	4	20
Over 120 Months	318	2	244	12	2	9	10	1	38
Prison and Alternatives	2	0	1	1	0	0	0	0	0
PROBATION									
Total Receiving Probation	62	0	11	5	34	0	0	0	12
Probation Only	55	0	8	5	31	0	0	0	11
Probation and Alternatives	7	0	3	0	3	0	0	0	1
FINE ONLY	1	0	0	0	0	0	0	0	1

Cases with indeterminable sentence terms are excluded from the calculation of the Mean Sentence or Median Sentence category. Sentences greater than 470 months and probation were included in the sentence average computations as 470 months and zero months, respectively. Cases in the Total Receiving Imprisonment, Total Receiving Probation, and Fine Only categories total 100 percent of all cases. Cases missing information required for a specific analysis were excluded from that analysis. Descriptions of variables used in this analysis are provided in Appendix A.