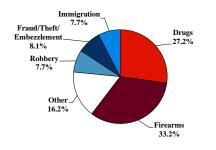
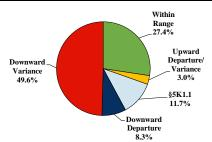
District at a Glance Middle District of Tennessee Fiscal Year 2020



Type of Crime



Sentence Imposed Relative to the Guideline Range

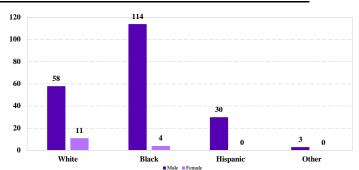


SENTENCING INFORMATION BY TYPE OF CRIME

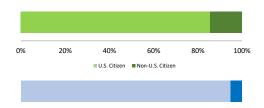
Number of Federal Offenders Over Time



Race and Gender



Citizenship, Guilty Pleas, and Trials



0%	20%	40%	60%	80%	100%					
Plea Trial										

			Drug		Fraud/Theft			Money	
	TOTAL	Immigration	Trafficking	Firearms	/Embezzle	Robbery	Child Porn	Laundering	All Other
	235	18	60	78	19	18	1	2	39
Mean Sentence (months)	79	10	92	68	22	107			131
Median Sentence (months)	46	7	76	48	22	72			40
IMPRISONMENT									
Total Receiving Imprisonment	225	18	60	75	17	18	1	2	34
Prison Only	206	18	56	69	13	17	1	2	30
Up to 12 Months	31	12	4	4	2	0	0	1	8
13 to 60 Months	82	6	18	35	10	6	0	0	7
61 to 120 Months	49	0	18	19	1	5	1	1	4
Over 120 Months	44	0	16	11	0	6	0	0	11
Prison and Alternatives	19	0	4	6	4	1	0	0	4
PROBATION									
Total Receiving Probation	5	0	0	3	2	0	0	0	0
Probation Only	4	0	0	2	2	0	0	0	0
Probation and Alternatives	1	0	0	1	0	0	0	0	0
FINE ONLY	5	0	0	0	0	0	0	0	5

Cases with indeterminable sentence terms are excluded from the calculation of the Mean Sentence or Median Sentence category. Sentences greater than 470 months and probation were included in the sentence average computations as 470 months and zero months, respectively. Cases in the Total Receiving Imprisonment, Total Receiving Probation, and Fine Only categories total 100 percent of all cases. Cases missing information required for a specific analysis were excluded from that analysis. Descriptions of variables used in this analysis are provided in Appendix A.

SOURCE: U.S. Sentencing Commission, 2016 - 2020 Datafiles, USSCFY16 - USSCFY20.