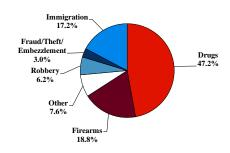
District at a Glance

Puerto Rico

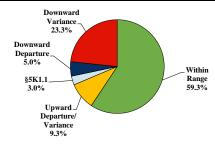
Fiscal Year 2020



Type of Crime

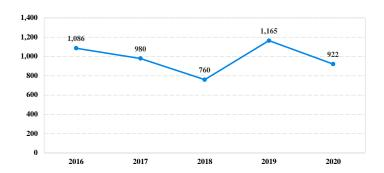


Sentence Imposed Relative to the Guideline Range

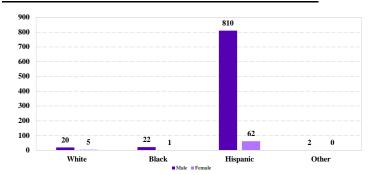


SENTENCING INFORMATION BY TYPE OF CRIME

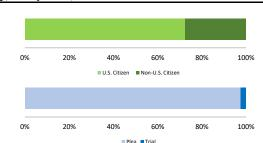
Number of Federal Offenders Over Time



Race and Gender



Citizenship, Guilty Pleas, and Trials



			Drug Trafficking 435	Firearms 173	Fraud/Theft /Embezzle 28	Piea Triai		Money	
_	TOTAL 922	Immigration 159				Robbery 57	Child Porn 9	Laundering 13	All Other 48
Mean Sentence (months)	57	5	73	33	11	112	59	33	141
Median Sentence (months)	47	0	70	30	0	108	60	6	77
IMPRISONMENT									
Total Receiving Imprisonment	842	114	430	167	14	56	9	9	43
Prison Only	822	114	425	158	14	55	9	8	39
Up to 12 Months	139	89	16	15	8	0	1	3	7
13 to 60 Months	338	25	149	131	5	12	4	4	8
61 to 120 Months	265	0	222	12	0	23	4	0	4
Over 120 Months	80	0	38	0	1	20	0	1	20
Prison and Alternatives	20	0	5	9	0	1	0	1	4
PROBATION									
Total Receiving Probation	80	45	5	6	14	1	0	4	5
Probation Only	74	44	4	5	13	1	0	2	5
Probation and Alternatives	6	1	1	1	1	0	0	2	0
FINE ONLY	0	0	0	0	0	0	0	0	0

Cases with indeterminable sentence terms are excluded from the calculation of the Mean Sentence or Median Sentence category. Sentences greater than 470 months and probation were included in the sentence average computations as 470 months and zero months, respectively. Cases in the Total Receiving Imprisonment, Total Receiving Probation, and Fine Only categories total 100 percent of all cases. Cases missing information required for a specific analysis were excluded from that analysis. Descriptions of variables used in this analysis are provided in Appendix A.