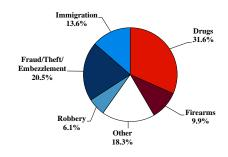
District at a Glance

Eastern District of Pennsylvania

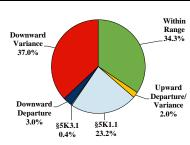
Fiscal Year 2020



Type of Crime

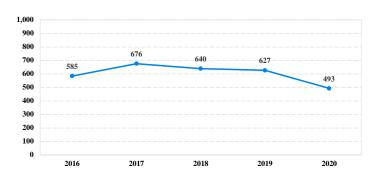


Sentence Imposed Relative to the Guideline Range

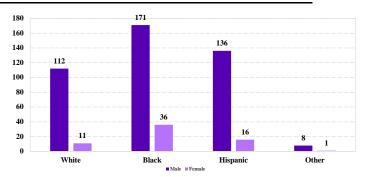


SENTENCING INFORMATION BY TYPE OF CRIME

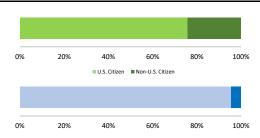
Number of Federal Offenders Over Time



Race and Gender



Citizenship, Guilty Pleas, and Trials



			Drug	Fraud/	Fraud/Theft	heft ■ Plea ■ Trial		Money	
	TOTAL 493	Immigration 67	Trafficking 156	Firearms 49	/Embezzle 101	Robbery 30	Child Porn 12	Laundering 7	All Other 71
Mean Sentence (months)	61	11	69	58	25	130	134	96	104
Median Sentence (months)	29	7	46	40	12	120	91	41	24
IMPRISONMENT									
Total Receiving Imprisonment	447	66	150	41	80	30	12	7	61
Prison Only	422	66	141	37	73	30	12	7	56
Up to 12 Months	97	40	19	4	21	0	1	0	12
13 to 60 Months	172	26	63	18	40	5	0	4	16
61 to 120 Months	84	0	39	10	10	12	7	1	5
Over 120 Months	69	0	20	5	2	13	4	2	23
Prison and Alternatives	25	0	9	4	7	0	0	0	5
PROBATION									
Total Receiving Probation	46	1	6	8	21	0	0	0	10
Probation Only	31	0	4	5	16	0	0	0	6
Probation and Alternatives	15	1	2	3	5	0	0	0	4
FINE ONLY	0	0	0	0	0	0	0	0	0

Cases with indeterminable sentence terms are excluded from the calculation of the Mean Sentence or Median Sentence category. Sentences greater than 470 months and probation were included in the sentence average computations as 470 months and zero months, respectively. Cases in the Total Receiving Imprisonment, Total Receiving Probation, and Fine Only categories total 100 percent of all cases. Cases missing information required for a specific analysis were excluded from that analysis. Descriptions of variables used in this analysis are provided in Appendix A.