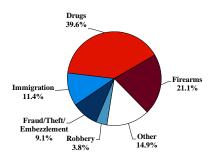
District at a Glance Northern District of Ohio

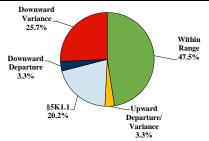
Fiscal Year 2020



Type of Crime

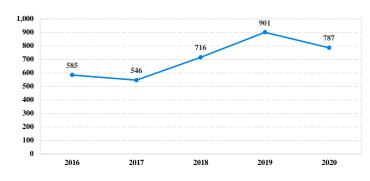


Sentence Imposed Relative to the Guideline Range

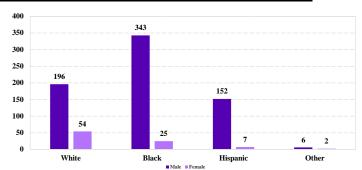


SENTENCING INFORMATION BY TYPE OF CRIME

Number of Federal Offenders Over Time



Race and Gender



Citizenship, Guilty Pleas, and Trials

0% 20% 40% 60% 80% 100% ■U.S. Citizen ■Non-U.S. Citizen

0%	20%	40%	60%	80%	100%
		Ple	a Trial		

			Drug		Fraud/Theft			Money	
	TOTAL	Immigration	Trafficking	Firearms	/Embezzle	Robbery	Child Porn	Laundering	All Other
	787	90	312	166	72	30	23	35	59
Mean Sentence (months)	54	6	65	45	27	136	142	55	53
Median Sentence (months)	33	3	55	37	12	115	121	13	16
IMPRISONMENT									
Total Receiving Imprisonment	676	87	281	153	42	30	23	18	42
Prison Only	657	86	274	147	42	30	23	17	38
Up to 12 Months	105	72	22	3	5	0	0	0	3
13 to 60 Months	304	14	124	104	29	4	2	5	22
61 to 120 Months	169	0	93	37	4	13	8	7	7
Over 120 Months	79	0	35	3	4	13	13	5	6
Prison and Alternatives	19	1	7	6	0	0	0	1	4
PROBATION									
Total Receiving Probation	111	3	31	13	30	0	0	17	17
Probation Only	73	3	20	7	22	0	0	11	10
Probation and Alternatives	38	0	11	6	8	0	0	6	7
FINE ONLY	0	0	0	0	0	0	0	0	0

Cases with indeterminable sentence terms are excluded from the calculation of the Mean Sentence or Median Sentence category. Sentences greater than 470 months and probation were included in the sentence average computations as 470 months and zero months, respectively. Cases in the Total Receiving Imprisonment, Total Receiving Probation, and Fine Only categories total 100 percent of all cases. Cases missing information required for a specific analysis were excluded from that analysis. Descriptions of variables used in this analysis are provided in Appendix A.

SOURCE: U.S. Sentencing Commission, 2016 - 2020 Datafiles, USSCFY16 - USSCFY20.