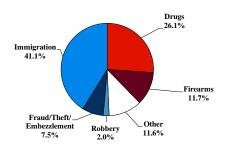
# District at a Glance

## **National**

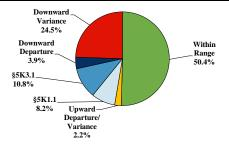
# Fiscal Year 2020



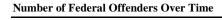
Type of Crime

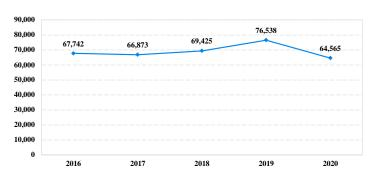


### Sentence Imposed Relative to the Guideline Range

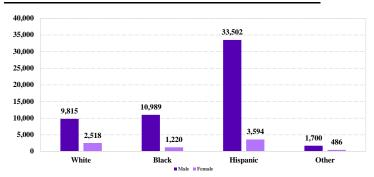


#### SENTENCING INFORMATION BY TYPE OF CRIME

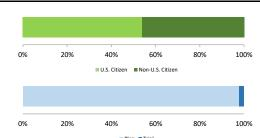




#### Race and Gender



## Citizenship, Guilty Pleas, and Trials



			Drug		Fraud/Theft	Tied Tildi		Money	
_	TOTAL	Immigration	Trafficking	Firearms	/Embezzle	Robbery	Child Porn	Laundering	All Other
	64,565	26,561	16,390	7,539	4,823	1,316	1,023	880	6,033
Mean Sentence (months)	40	8	76	48	19	105	102	58	60
Median Sentence (months)	14	5	60	37	8	87	84	34	12
IMPRISONMENT									
<b>Total Receiving Imprisonment</b>	59,301	25,189	15,820	7,084	3,472	1,294	1,015	763	4,664
Prison Only	57,550	24,865	15,299	6,800	3,234	1,242	1,003	731	4,376
Up to 12 Months	23,646	19,196	1,233	555	1,159	28	18	120	1,337
13 to 60 Months	20,973	5,564	6,492	4,441	1,767	385	288	342	1,694
61 to 120 Months	7,877	98	4,602	1,453	245	441	464	141	433
Over 120 Months	5,054	7	2,972	351	63	388	233	128	912
Prison and Alternatives	1,751	324	521	284	238	52	12	32	288
PROBATION									
<b>Total Receiving Probation</b>	4,943	1,368	566	453	1,295	22	8	117	1,114
Probation Only	3,845	1,153	416	314	964	12	5	76	905
Probation and Alternatives	1,098	215	150	139	331	10	3	41	209
FINE ONLY	321	4	4	2	56	0	0	0	255

Cases with indeterminable sentence terms are excluded from the calculation of the Mean Sentence or Median Sentence category. Sentences greater than 470 months and probation were included in the sentence average computations as 470 months and zero months, respectively. Cases in the Total Receiving Imprisonment, Total Receiving Probation, and Fine Only categories total 100 percent of all cases. Cases missing information required for a specific analysis were excluded from that analysis. Descriptions of variables used in this analysis are provided in Appendix A.