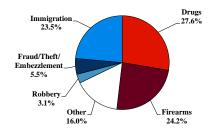
# **District at a Glance**

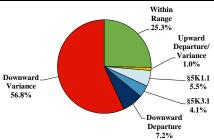
# **District of Nevada** Fiscal Year 2020



#### **Type of Crime**

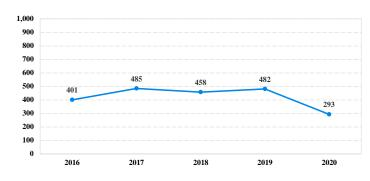


## Sentence Imposed Relative to the Guideline Range

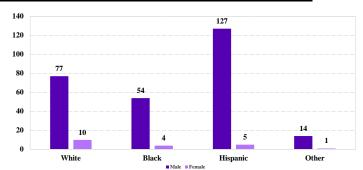


## SENTENCING INFORMATION BY TYPE OF CRIME

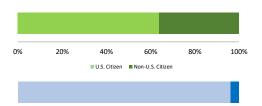
## Number of Federal Offenders Over Time



#### **Race and Gender**



#### Citizenship, Guilty Pleas, and Trials



Enoud/Thoft		Plea	a ∎Trial		<b>A</b>
0%	20%	40%	60%	80%	100%

			Drug		Fraud/Theft			Money	
	TOTAL	Immigration	Trafficking	Firearms	/Embezzle	Robbery	Child Porn	Laundering	All Other
	293	69	77	71	16	9	11	4	36
Mean Sentence (months)	40	17	55	25	32	84	103	146	42
Median Sentence (months)	23	12	37	24	15	41	63	169	13
IMPRISONMENT									
<b>Total Receiving Imprisonment</b>	262	67	69	67	11	8	11	3	26
Prison Only	239	67	59	58	10	8	10	3	24
Up to 12 Months	55	34	4	9	2	0	0	0	6
13 to 60 Months	134	30	30	45	4	6	4	0	15
61 to 120 Months	34	3	18	4	4	0	3	1	1
Over 120 Months	16	0	7	0	0	2	3	2	2
Prison and Alternatives	23	0	10	9	1	0	1	0	2
PROBATION									
<b>Total Receiving Probation</b>	31	2	8	4	5	1	0	1	10
Probation Only	18	2	4	2	4	0	0	0	6
Probation and Alternatives	13	0	4	2	1	1	0	1	4
FINE ONLY	0	0	0	0	0	0	0	0	0

Cases with indeterminable sentence terms are excluded from the calculation of the Mean Sentence or Median Sentence category. Sentences greater than 470 months and probation were included in the sentence average computations as 470 months and zero months, respectively. Cases in the Total Receiving Imprisonment, Total Receiving Probation, and Fine Only categories total 100 percent of all cases. Cases missing information required for a specific analysis were excluded from that analysis. Descriptions of variables used in this analysis are provided in Appendix A.

SOURCE: U.S. Sentencing Commission, 2016 - 2020 Datafiles, USSCFY16 - USSCFY20.