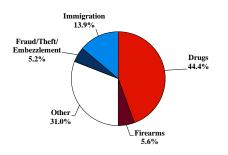
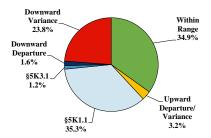
# **District at a Glance** District of North Dakota Fiscal Year 2020



## **Type of Crime**



### Sentence Imposed Relative to the Guideline Range

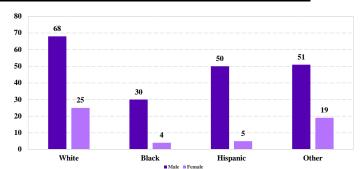


#### SENTENCING INFORMATION BY TYPE OF CRIME


### Number of Federal Offenders Over Time



#### **Race and Gender**



#### Citizenship, Guilty Pleas, and Trials



0%	20%	40%	60%	80%	100%	

			Drug		Fraud/Theft	Plea Trial		Money	
	TOTAL	Immigration	Trafficking	Firearms	/Embezzle	Robbery	Child Porn	Laundering	All Other
	252	35	112	14	13	0	9	14	55
Mean Sentence (months)	53	4	59	53	6		157	63	63
Median Sentence (months)	30	3	48	53	0		120	60	24
IMPRISONMENT									
<b>Total Receiving Imprisonment</b>	243	33	112	14	7	0	9	14	54
Prison Only	234	33	110	13	4	0	9	14	51
Up to 12 Months	78	30	23	3	3	0	0	4	15
13 to 60 Months	82	3	46	3	1	0	0	4	25
61 to 120 Months	51	0	30	7	0	0	5	4	5
Over 120 Months	23	0	11	0	0	0	4	2	6
Prison and Alternatives	9	0	2	1	3	0	0	0	3
PROBATION									
<b>Total Receiving Probation</b>	8	2	0	0	5	0	0	0	1
Probation Only	8	2	0	0	5	0	0	0	1
Probation and Alternatives	0	0	0	0	0	0	0	0	0
FINE ONLY	1	0	0	0	1	0	0	0	0

Cases with indeterminable sentence terms are excluded from the calculation of the Mean Sentence or Median Sentence category. Sentences greater than 470 months and probation were included in the sentence average computations as 470 months and zero months, respectively. Cases in the Total Receiving Imprisonment, Total Receiving Probation, and Fine Only categories total 100 percent of all cases. Cases missing information required for a specific analysis were excluded from that analysis. Descriptions of variables used in this analysis are provided in Appendix A.

SOURCE: U.S. Sentencing Commission, 2016 - 2020 Datafiles, USSCFY16 - USSCFY20.