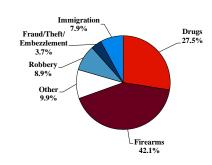
District at a Glance

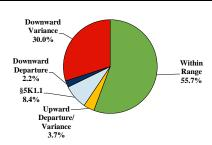
Middle District of North Carolina Number of Federal Offenders Over Time

Fiscal Year 2020

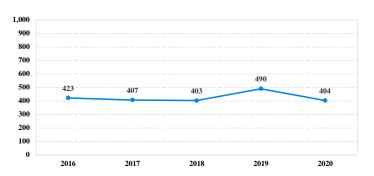
Type of Crime



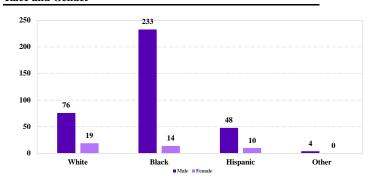
Sentence Imposed Relative to the Guideline Range



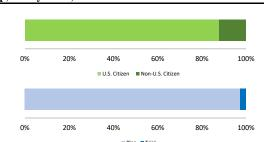
SENTENCING INFORMATION BY TYPE OF CRIME



Race and Gender



Citizenship, Guilty Pleas, and Trials



	Drug				Fraud/Theft			Money	
	TOTAL	Immigration	Trafficking	Firearms	/Embezzle	Robbery	Child Porn	Laundering	All Other
	404	32	110	170	15	36	9	9	23
Mean Sentence (months)	63	15	67	61	21	98	79	76	84
Median Sentence (months)	51	11	60	47	12	84	68	60	33
IMPRISONMENT									
Total Receiving Imprisonment	359	24	100	152	11	35	9	6	22
Prison Only	346	24	97	145	10	35	9	6	20
Up to 12 Months	20	8	4	4	3	0	0	0	1
13 to 60 Months	163	16	43	77	6	7	2	2	10
61 to 120 Months	119	0	37	48	1	19	7	1	6
Over 120 Months	44	0	13	16	0	9	0	3	3
Prison and Alternatives	13	0	3	7	1	0	0	0	2
PROBATION									
Total Receiving Probation	44	8	10	18	3	1	0	3	1
Probation Only	31	8	10	9	0	1	0	2	1
Probation and Alternatives	13	0	0	9	3	0	0	1	0
FINE ONLY	1	0	0	0	1	0	0	0	0

Cases with indeterminable sentence terms are excluded from the calculation of the Mean Sentence or Median Sentence category. Sentences greater than 470 months and probation were included in the sentence average computations as 470 months and zero months, respectively. Cases in the Total Receiving Imprisonment, Total Receiving Probation, and Fine Only categories total 100 percent of all cases. Cases missing information required for a specific analysis were excluded from that analysis. Descriptions of variables used in this analysis are provided in Appendix A.