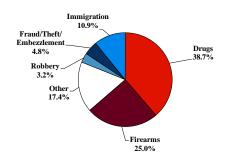
District at a Glance

Eastern District of North Carolina Number of Federal Offenders Over Time

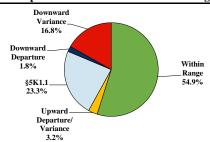
Fiscal Year 2020



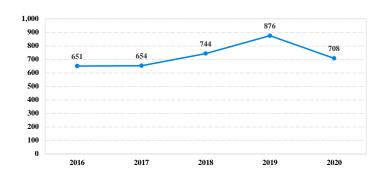
Type of Crime



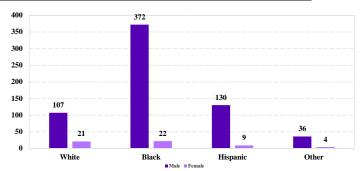
Sentence Imposed Relative to the Guideline Range



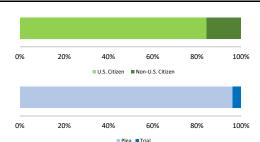
SENTENCING INFORMATION BY TYPE OF CRIME



Race and Gender



Citizenship, Guilty Pleas, and Trials



	Drug				Fraud/Theft			Money	
	TOTAL	Immigration	Trafficking	Firearms	/Embezzle	Robbery	Child Porn	Laundering	All Other
	708	77	260	177	34	23	11	7	119
Mean Sentence (months)	72	15	106	58	21	138	119	70	52
Median Sentence (months)	47	11	84	45	11	130	120	50	0
IMPRISONMENT									
Total Receiving Imprisonment	619	73	255	168	25	22	11	7	58
Prison Only	614	73	253	167	23	22	11	7	58
Up to 12 Months	79	38	4	8	8	0	0	0	21
13 to 60 Months	243	33	80	96	12	2	0	4	16
61 to 120 Months	167	2	88	51	3	6	8	2	7
Over 120 Months	125	0	81	12	0	14	3	1	14
Prison and Alternatives	5	0	2	1	2	0	0	0	0
PROBATION									
Total Receiving Probation	85	4	5	9	9	1	0	0	57
Probation Only	68	3	4	5	6	1	0	0	49
Probation and Alternatives	17	1	1	4	3	0	0	0	8
FINE ONLY	4	0	0	0	0	0	0	0	4

Cases with indeterminable sentence terms are excluded from the calculation of the Mean Sentence or Median Sentence category. Sentences greater than 470 months and probation were included in the sentence average computations as 470 months and zero months, respectively. Cases in the Total Receiving Imprisonment, Total Receiving Probation, and Fine Only categories total 100 percent of all cases. Cases missing information required for a specific analysis were excluded from that analysis. Descriptions of variables used in this analysis are provided in Appendix A.

SOURCE: U.S. Sentencing Commission, 2016 - 2020 Datafiles, USSCFY16 - USSCFY20.