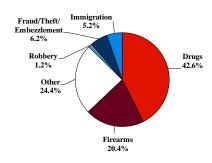
District at a Glance

District of Montana

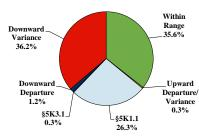
Fiscal Year 2020



Type of Crime

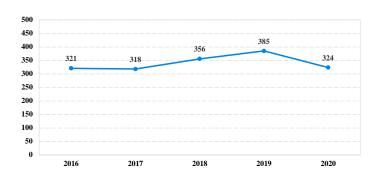


Sentence Imposed Relative to the Guideline Range

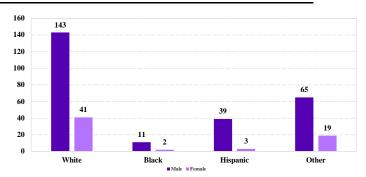


SENTENCING INFORMATION BY TYPE OF CRIME

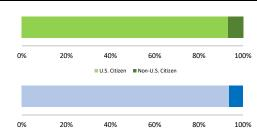
Number of Federal Offenders Over Time



Race and Gender



Citizenship, Guilty Pleas, and Trials



	.,	or citavite	Drug		Fraud/Theft	■ Plea ■ Trial		Money	
_	TOTAL	Immigration		Firearms	/Embezzle	Robbery	Child Porn	Laundering	All Other
	324	17	137	66	20	4	7	5	68
Mean Sentence (months)	55	3	83	35	8	92	94	20	40
Median Sentence (months)	36	1	72	30	6	109	60	12	20
IMPRISONMENT									
Total Receiving Imprisonment	297	15	137	63	13	4	7	4	54
Prison Only	293	15	136	61	13	4	7	4	53
Up to 12 Months	51	13	13	6	9	0	0	1	9
13 to 60 Months	143	2	47	44	4	1	5	3	37
61 to 120 Months	60	0	48	10	0	1	0	0	1
Over 120 Months	39	0	28	1	0	2	2	0	6
Prison and Alternatives	4	0	1	2	0	0	0	0	1
PROBATION									
Total Receiving Probation	27	2	0	3	7	0	0	1	14
Probation Only	26	2	0	3	6	0	0	1	14
Probation and Alternatives	1	0	0	0	1	0	0	0	0
FINE ONLY	0	0	0	0	0	0	0	0	0

Cases with indeterminable sentence terms are excluded from the calculation of the Mean Sentence or Median Sentence category. Sentences greater than 470 months and probation were included in the sentence average computations as 470 months and zero months, respectively. Cases in the Total Receiving Imprisonment, Total Receiving Probation, and Fine Only categories total 100 percent of all cases. Cases missing information required for a specific analysis were excluded from that analysis. Descriptions of variables used in this analysis are provided in Appendix A.