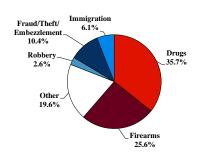
District at a Glance

Western District of Kentucky

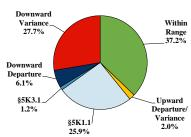
Fiscal Year 2020



Type of Crime

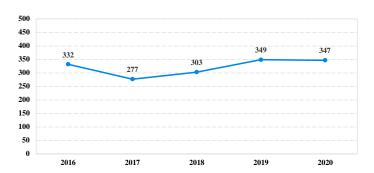


Sentence Imposed Relative to the Guideline Range

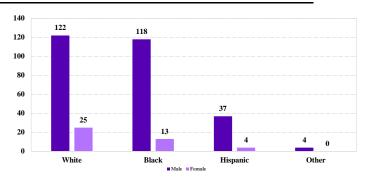


SENTENCING INFORMATION BY TYPE OF CRIME

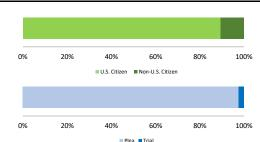
Number of Federal Offenders Over Time



Race and Gender



Citizenship, Guilty Pleas, and Trials



			Drug		Fraud/Theft	Piea Triai		Money	
_	TOTAL	Immigration	Trafficking	Firearms	/Embezzle	Robbery	Child Porn	Laundering	All Other
	347	21	121	89	36	9	9	5	57
Mean Sentence (months)	65	10	97	52	12	82	111	36	59
Median Sentence (months)	40	4	97	40	0	87	120	37	2
IMPRISONMENT									
Total Receiving Imprisonment	296	20	119	83	14	9	9	4	38
Prison Only	292	20	119	82	12	9	9	4	37
Up to 12 Months	35	15	4	1	4	0	0	0	11
13 to 60 Months	115	4	32	55	6	3	2	3	10
61 to 120 Months	88	1	49	19	1	5	5	1	7
Over 120 Months	54	0	34	7	1	1	2	0	9
Prison and Alternatives	4	0	0	1	2	0	0	0	1
PROBATION									
Total Receiving Probation	36	1	2	6	16	0	0	1	10
Probation Only	29	0	1	6	12	0	0	1	9
Probation and Alternatives	7	1	1	0	4	0	0	0	1
FINE ONLY	15	0	0	0	6	0	0	0	9

Cases with indeterminable sentence terms are excluded from the calculation of the Mean Sentence or Median Sentence category. Sentences greater than 470 months and probation were included in the sentence average computations as 470 months and zero months, respectively. Cases in the Total Receiving Imprisonment, Total Receiving Probation, and Fine Only categories total 100 percent of all cases. Cases missing information required for a specific analysis were excluded from that analysis. Descriptions of variables used in this analysis are provided in Appendix A.