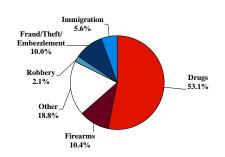
District at a Glance

Eastern District of Kentucky

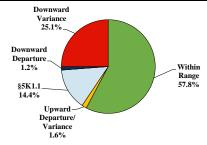
Fiscal Year 2020



Type of Crime

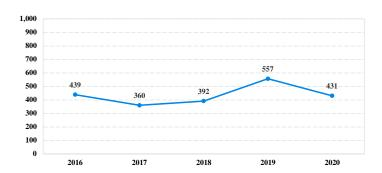


Sentence Imposed Relative to the Guideline Range

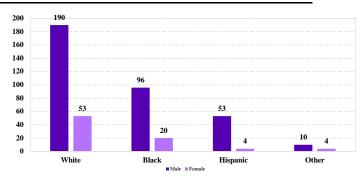


SENTENCING INFORMATION BY TYPE OF CRIME

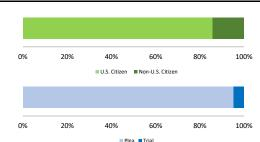
Number of Federal Offenders Over Time



Race and Gender



Citizenship, Guilty Pleas, and Trials



			Drug		Fraud/Theft	■ Piea ■ Iriai		Money	
_	TOTAL	Immigration	Trafficking	Firearms	/Embezzle	Robbery	Child Porn	Laundering	All Other
	431	24	227	45	43	9	13	16	54
Mean Sentence (months)	90	12	104	84	20	128	149	90	104
Median Sentence (months)	70	6	90	72	13	120	132	90	33
IMPRISONMENT									
Total Receiving Imprisonment	402	24	221	44	30	9	13	16	45
Prison Only	387	24	219	42	24	9	13	16	40
Up to 12 Months	31	16	5	2	3	0	0	1	4
13 to 60 Months	128	8	64	15	19	2	0	4	16
61 to 120 Months	113	0	73	17	2	3	6	9	3
Over 120 Months	115	0	77	8	0	4	7	2	17
Prison and Alternatives	15	0	2	2	6	0	0	0	5
PROBATION									
Total Receiving Probation	29	0	6	1	13	0	0	0	9
Probation Only	19	0	6	0	7	0	0	0	6
Probation and Alternatives	10	0	0	1	6	0	0	0	3
FINE ONLY	0	0	0	0	0	0	0	0	0

Cases with indeterminable sentence terms are excluded from the calculation of the Mean Sentence or Median Sentence category. Sentences greater than 470 months and probation were included in the sentence average computations as 470 months and zero months, respectively. Cases in the Total Receiving Imprisonment, Total Receiving Probation, and Fine Only categories total 100 percent of all cases. Cases missing information required for a specific analysis were excluded from that analysis. Descriptions of variables used in this analysis are provided in Appendix A.