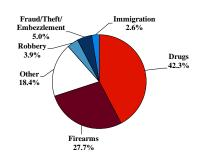
District at a Glance Southern District of Indiana

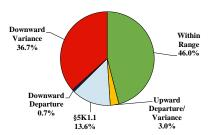
Fiscal Year 2020



Type of Crime

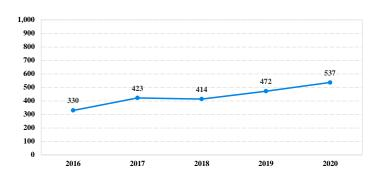


Sentence Imposed Relative to the Guideline Range

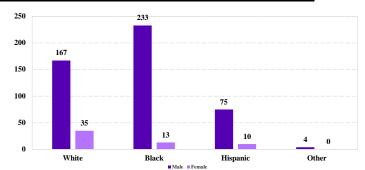


SENTENCING INFORMATION BY TYPE OF CRIME

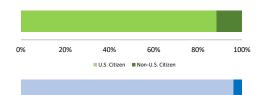
Number of Federal Offenders Over Time



Race and Gender



Citizenship, Guilty Pleas, and Trials



0%	20%	40%	60%	80%	100%
		Plea	a Trial		

			Drug		Fraud/Theft	Plea Trial		Money	
	TOTAL	Immigration	Trafficking	Firearms	/Embezzle	Robbery	Child Porn	Laundering	All Other
	537	14	227	149	27	21	29	11	59
Mean Sentence (months)	98	12	118	50	26	150	120	188	145
Median Sentence (months)	68	7	120	37	24	166	97	110	30
IMPRISONMENT									
Total Receiving Imprisonment	518	14	224	140	21	21	29	11	58
Prison Only	509	14	222	136	21	20	29	11	56
Up to 12 Months	29	9	9	8	1	0	0	0	2
13 to 60 Months	196	5	44	88	19	2	5	4	29
61 to 120 Months	137	0	81	31	0	5	15	2	3
Over 120 Months	147	0	88	9	1	13	9	5	22
Prison and Alternatives	9	0	2	4	0	1	0	0	2
PROBATION									
Total Receiving Probation	19	0	3	9	6	0	0	0	1
Probation Only	13	0	1	6	5	0	0	0	1
Probation and Alternatives	6	0	2	3	1	0	0	0	0
FINE ONLY	0	0	0	0	0	0	0	0	0

Cases with indeterminable sentence terms are excluded from the calculation of the Mean Sentence or Median Sentence category. Sentences greater than 470 months and probation were included in the sentence average computations as 470 months and zero months, respectively. Cases in the Total Receiving Imprisonment, Total Receiving Probation, and Fine Only categories total 100 percent of all cases. Cases missing information required for a specific analysis were excluded from that analysis. Descriptions of variables used in this analysis are provided in Appendix A.

SOURCE: U.S. Sentencing Commission, 2016 - 2020 Datafiles, USSCFY16 - USSCFY20.