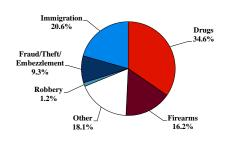
District at a Glance

District of Idaho

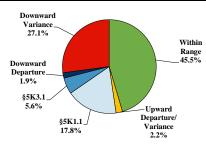
Fiscal Year 2020



Type of Crime

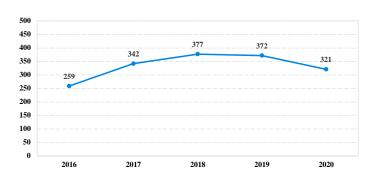


Sentence Imposed Relative to the Guideline Range

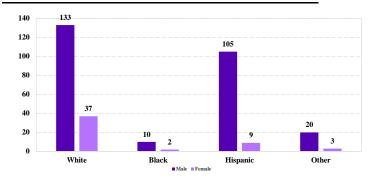


SENTENCING INFORMATION BY TYPE OF CRIME

Number of Federal Offenders Over Time



Race and Gender



Citizenship, Guilty Pleas, and Trials



			Drug		Fraud/Theft	■ Plea ■ Trial		Money	
_	TOTAL	Immigration	Trafficking	Firearms	/Embezzle	Robbery	Child Porn	Laundering	All Other
	321	66	110	52	30	4	13	0	46
Mean Sentence (months)	47	4	80	27	18	54	91		55
Median Sentence (months)	28	0	63	24	10	39	70		32
IMPRISONMENT									
Total Receiving Imprisonment	287	66	97	48	18	3	13	0	42
Prison Only	285	66	97	47	17	3	13	0	42
Up to 12 Months	79	60	3	7	4	0	0	0	5
13 to 60 Months	125	6	38	36	12	2	3	0	28
61 to 120 Months	48	0	32	4	1	0	8	0	3
Over 120 Months	33	0	24	0	0	1	2	0	6
Prison and Alternatives	2	0	0	1	1	0	0	0	0
PROBATION									
Total Receiving Probation	34	0	13	4	12	1	0	0	4
Probation Only	22	0	7	3	8	0	0	0	4
Probation and Alternatives	12	0	6	1	4	1	0	0	0
FINE ONLY	0	0	0	0	0	0	0	0	0

Cases with indeterminable sentence terms are excluded from the calculation of the Mean Sentence or Median Sentence category. Sentences greater than 470 months and probation were included in the sentence average computations as 470 months and zero months, respectively. Cases in the Total Receiving Imprisonment, Total Receiving Probation, and Fine Only categories total 100 percent of all cases. Cases missing information required for a specific analysis were excluded from that analysis. Descriptions of variables used in this analysis are provided in Appendix A.