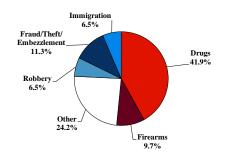
District at a Glance

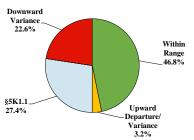
District of Hawaii Fiscal Year 2020



Type of Crime

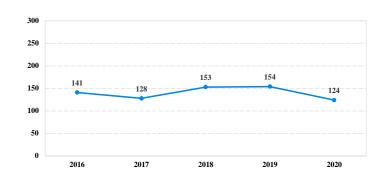


Sentence Imposed Relative to the Guideline Range

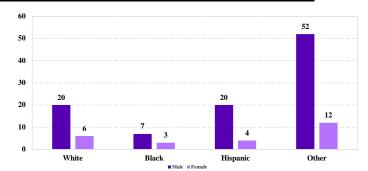


SENTENCING INFORMATION BY TYPE OF CRIME

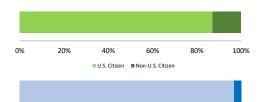
Number of Federal Offenders Over Time



Race and Gender



Citizenship, Guilty Pleas, and Trials



F	/TL-64	Plea	a 🗖 Trial	Manan		
0%	20%	40%	60%	80%	100%	

			Drug	Drug	Fraud/Theft			Money	
	TOTAL	Immigration	Trafficking	Firearms	/Embezzle	Robbery	Child Porn	Laundering	All Other
	124	8	52	12	14	8	3	3	24
Mean Sentence (months)	63	6	90	30	28	47	66	22	68
Median Sentence (months)	42	5	80	26	21	52	60	30	20
IMPRISONMENT									
Total Receiving Imprisonment	113	7	52	11	12	7	3	2	19
Prison Only	103	7	47	10	10	5	3	2	19
Up to 12 Months	17	6	2	2	3	0	0	0	4
13 to 60 Months	48	1	18	7	6	4	2	2	8
61 to 120 Months	25	0	17	1	1	1	1	0	4
Over 120 Months	13	0	10	0	0	0	0	0	3
Prison and Alternatives	10	0	5	1	2	2	0	0	0
PROBATION									
Total Receiving Probation	11	1	0	1	2	1	0	1	5
Probation Only	9	0	0	1	2	1	0	1	4
Probation and Alternatives	2	1	0	0	0	0	0	0	1
FINE ONLY	0	0	0	0	0	0	0	0	0

Cases with indeterminable sentence terms are excluded from the calculation of the Mean Sentence or Median Sentence category. Sentences greater than 470 months and probation were included in the sentence average computations as 470 months and zero months, respectively. Cases in the Total Receiving Imprisonment, Total Receiving Probation, and Fine Only categories total 100 percent of all cases. Cases missing information required for a specific analysis were excluded from that analysis. Descriptions of variables used in this analysis are provided in Appendix A.

SOURCE: U.S. Sentencing Commission, 2016 - 2020 Datafiles, USSCFY16 - USSCFY20.