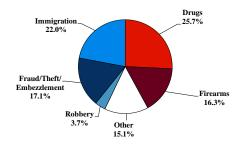
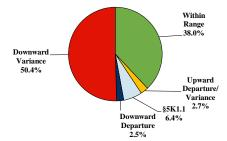
# **District at a Glance** Northern District of Georgia Fiscal Year 2020



### **Type of Crime**

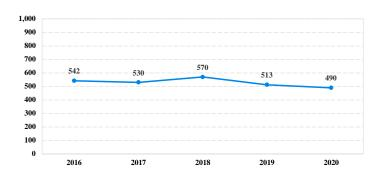


## Sentence Imposed Relative to the Guideline Range

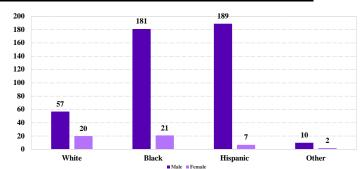


#### SENTENCING INFORMATION BY TYPE OF CRIME

## Number of Federal Offenders Over Time



#### Race and Gender



#### Citizenship, Guilty Pleas, and Trials



0%	20%	40%	60%	80%	100%					
Diea Trial										

			Drug		Fraud/Theft			Money	
	TOTAL	Immigration	Trafficking	Firearms	/Embezzle	Robbery	Child Porn	Laundering	All Other
	490	108	126	80	84	18	6	11	57
Mean Sentence (months)	62	7	109	59	30	139	54	33	92
Median Sentence (months)	30	4	97	47	20	129	42	30	18
IMPRISONMENT									
<b>Total Receiving Imprisonment</b>	453	106	126	74	73	18	6	9	41
Prison Only	438	106	126	73	65	15	6	9	38
Up to 12 Months	112	85	0	10	9	1	0	2	5
13 to 60 Months	169	21	32	39	48	4	5	6	14
61 to 120 Months	84	0	53	17	6	2	1	1	4
Over 120 Months	73	0	41	7	2	8	0	0	15
Prison and Alternatives	15	0	0	1	8	3	0	0	3
PROBATION									
<b>Total Receiving Probation</b>	36	2	0	6	10	0	0	2	16
Probation Only	21	1	0	4	5	0	0	0	11
Probation and Alternatives	15	1	0	2	5	0	0	2	5
FINE ONLY	1	0	0	0	1	0	0	0	0

Cases with indeterminable sentence terms are excluded from the calculation of the Mean Sentence or Median Sentence category. Sentences greater than 470 months and probation were included in the sentence average computations as 470 months and zero months, respectively. Cases in the Total Receiving Imprisonment, Total Receiving Probation, and Fine Only categories total 100 percent of all cases. Cases missing information required for a specific analysis were excluded from that analysis. Descriptions of variables used in this analysis are provided in Appendix A.

SOURCE: U.S. Sentencing Commission, 2016 - 2020 Datafiles, USSCFY16 - USSCFY20.