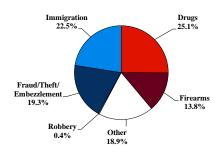
# District at a Glance

## **Northern District of Florida**

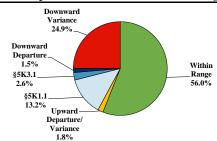
### Fiscal Year 2020



Type of Crime

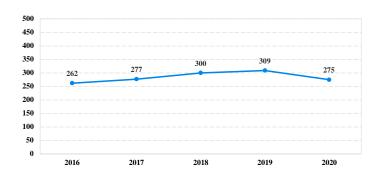


#### Sentence Imposed Relative to the Guideline Range

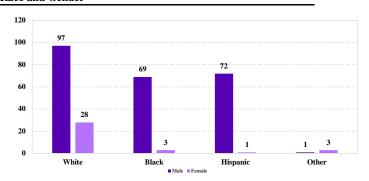


#### SENTENCING INFORMATION BY TYPE OF CRIME

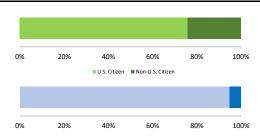
#### **Number of Federal Offenders Over Time**



#### **Race and Gender**



#### Citizenship, Guilty Pleas, and Trials



			Drug	Frauc	Fraud/Theft	■ Ple	a ■Trial	Money	
	TOTAL 275	Immigration 62	Trafficking 64	Firearms 38	/Embezzle	Robbery 1	Child Porn 11	Laundering 3	All Other
Mean Sentence (months)	49	8	81	73	15		149	103	54
Median Sentence (months)	24	2	62	60	6		120	90	12
IMPRISONMENT									
<b>Total Receiving Imprisonment</b>	232	62	63	37	23	1	11	3	32
Prison Only	229	62	63	37	22	1	11	3	30
Up to 12 Months	70	51	7	1	3	0	0	0	8
13 to 60 Months	85	11	24	18	18	0	1	1	12
61 to 120 Months	45	0	20	12	1	1	6	1	4
Over 120 Months	29	0	12	6	0	0	4	1	6
Prison and Alternatives	3	0	0	0	1	0	0	0	2
PROBATION									
<b>Total Receiving Probation</b>	43	0	1	1	30	0	0	0	11
Probation Only	34	0	1	1	22	0	0	0	10
Probation and Alternatives	9	0	0	0	8	0	0	0	1
FINE ONLY	0	0	0	0	0	0	0	0	0

Cases with indeterminable sentence terms are excluded from the calculation of the Mean Sentence or Median Sentence category. Sentences greater than 470 months and probation were included in the sentence average computations as 470 months and zero months, respectively. Cases in the Total Receiving Imprisonment, Total Receiving Probation, and Fine Only categories total 100 percent of all cases. Cases missing information required for a specific analysis were excluded from that analysis. Descriptions of variables used in this analysis are provided in Appendix A.