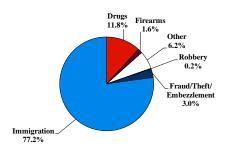
# District at a Glance

## **District of Arizona**

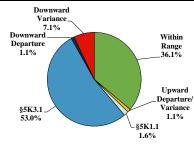
## Fiscal Year 2020



Type of Crime



### Sentence Imposed Relative to the Guideline Range

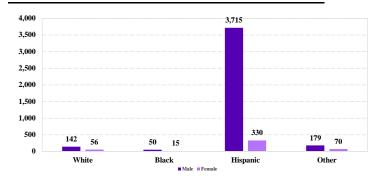


#### SENTENCING INFORMATION BY TYPE OF CRIME

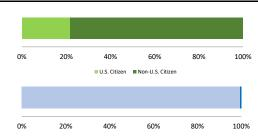
#### **Number of Federal Offenders Over Time**



#### Race and Gender



#### Citizenship, Guilty Pleas, and Trials



	.,		Drug		Fraud/Theft	■ Plea ■ Trial		Money	
	TOTAL 4,566	Immigration 3,523		Firearms 74	/Embezzle	Robbery 11	Child Porn 17	Laundering 19	All Other 395
Mean Sentence (months)	13	8	28	20	5	101	95	19	32
Median Sentence (months)	6	6	24	13	3	87	97	12	6
IMPRISONMENT									
<b>Total Receiving Imprisonment</b>	4,319	3,384	370	59	117	11	17	16	345
Prison Only	4,227	3,353	337	51	115	10	17	14	330
Up to 12 Months	2,935	2,567	54	9	102	0	0	6	197
13 to 60 Months	1,198	780	259	40	13	3	5	7	91
61 to 120 Months	55	5	18	2	0	4	8	1	17
Over 120 Months	39	1	6	0	0	3	4	0	25
Prison and Alternatives	92	31	33	8	2	1	0	2	15
PROBATION									
<b>Total Receiving Probation</b>	245	139	22	15	18	0	0	3	48
Probation Only	224	125	20	12	17	0	0	3	47
Probation and Alternatives	21	14	2	3	1	0	0	0	1
FINE ONLY	2	0	0	0	0	0	0	0	2

Cases with indeterminable sentence terms are excluded from the calculation of the Mean Sentence or Median Sentence category. Sentences greater than 470 months and probation were included in the sentence average computations as 470 months and zero months, respectively. Cases in the Total Receiving Imprisonment, Total Receiving Probation, and Fine Only categories total 100 percent of all cases. Cases missing information required for a specific analysis were excluded from that analysis. Descriptions of variables used in this analysis are provided in Appendix A.