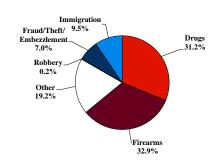
# District at a Glance

## **Eastern District of Arkansas**

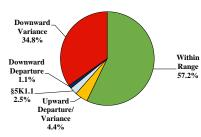
### Fiscal Year 2020



Type of Crime

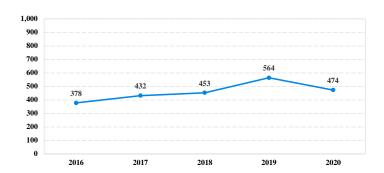


#### Sentence Imposed Relative to the Guideline Range

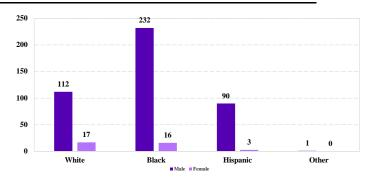


#### SENTENCING INFORMATION BY TYPE OF CRIME

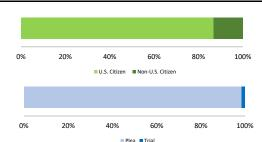
#### **Number of Federal Offenders Over Time**



#### **Race and Gender**



#### Citizenship, Guilty Pleas, and Trials



	Drug				Fraud/Theft	-110	u = 111u1	Money	
	TOTAL	Immigration	Trafficking	Firearms	/Embezzle	Robbery	Child Porn	Laundering	All Other
	474	45	148	156	33	1	9	0	82
Mean Sentence (months)	51	5	80	59	10		119		20
Median Sentence (months)	36	0	62	39	0		90		4
IMPRISONMENT									
<b>Total Receiving Imprisonment</b>	429	39	141	150	18	0	9	0	72
Prison Only	427	39	141	149	17	0	9	0	72
Up to 12 Months	103	34	4	4	7	0	0	0	54
13 to 60 Months	186	5	63	95	10	0	1	0	12
61 to 120 Months	93	0	47	36	0	0	6	0	4
Over 120 Months	45	0	27	14	0	0	2	0	2
Prison and Alternatives	2	0	0	1	1	0	0	0	0
PROBATION									
<b>Total Receiving Probation</b>	45	6	7	6	15	1	0	0	10
Probation Only	41	6	6	5	14	1	0	0	9
Probation and Alternatives	4	0	1	1	1	0	0	0	1
FINE ONLY	0	0	0	0	0	0	0	0	0

Cases with indeterminable sentence terms are excluded from the calculation of the Mean Sentence or Median Sentence category. Sentences greater than 470 months and probation were included in the sentence average computations as 470 months and zero months, respectively. Cases in the Total Receiving Imprisonment, Total Receiving Probation, and Fine Only categories total 100 percent of all cases. Cases missing information required for a specific analysis were excluded from that analysis. Descriptions of variables used in this analysis are provided in Appendix A.