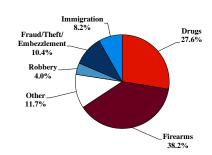
# District at a Glance

# **Northern District of Alabama**

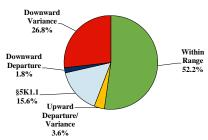
# Fiscal Year 2020



### Type of Crime

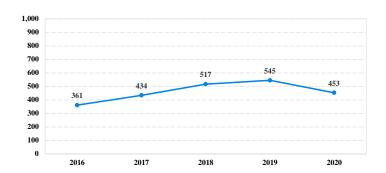


## Sentence Imposed Relative to the Guideline Range

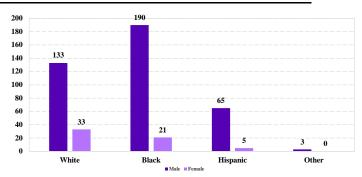


# SENTENCING INFORMATION BY TYPE OF CRIME

### **Number of Federal Offenders Over Time**



#### Race and Gender



### Citizenship, Guilty Pleas, and Trials



	.,		Drug		Fraud/Theft	■ Plea ■ Trial		Money	
_	TOTAL 453	Immigration 37		Firearms 173	/Embezzle	Robbery 18	Child Porn 3	Laundering 9	All Other 41
Mean Sentence (months)	60	11	98	46	17	126	58	164	50
Median Sentence (months)	40	7	81	37	16	116	84	126	12
IMPRISONMENT									
<b>Total Receiving Imprisonment</b>	398	36	120	154	35	18	3	9	23
Prison Only	384	36	117	147	34	17	3	9	21
Up to 12 Months	48	23	2	10	9	0	1	0	3
13 to 60 Months	193	12	38	100	25	4	0	2	12
61 to 120 Months	86	1	46	29	0	6	2	2	0
Over 120 Months	57	0	31	8	0	7	0	5	6
Prison and Alternatives	14	0	3	7	1	1	0	0	2
PROBATION									
<b>Total Receiving Probation</b>	45	1	5	19	11	0	0	0	9
Probation Only	32	1	3	15	5	0	0	0	8
Probation and Alternatives	13	0	2	4	6	0	0	0	1
FINE ONLY	10	0	0	0	1	0	0	0	9

Cases with indeterminable sentence terms are excluded from the calculation of the Mean Sentence or Median Sentence category. Sentences greater than 470 months and probation were included in the sentence average computations as 470 months and zero months, respectively. Cases in the Total Receiving Imprisonment, Total Receiving Probation, and Fine Only categories total 100 percent of all cases. Cases missing information required for a specific analysis were excluded from that analysis. Descriptions of variables used in this analysis are provided in Appendix A.