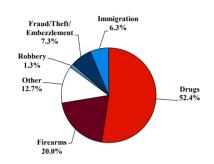
District at a Glance

Southern District of West Virginia Number of Federal Offenders Over Time

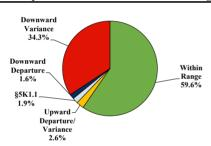
Fiscal Year 2019



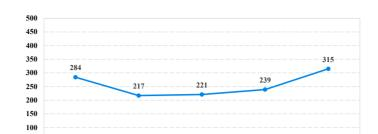
Type of Crime



Sentence Imposed Relative to the Guideline Range



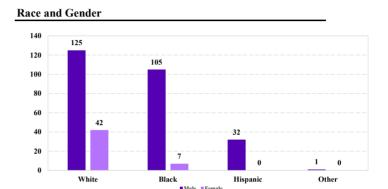
SENTENCING INFORMATION BY TYPE OF CRIME



2017

2018

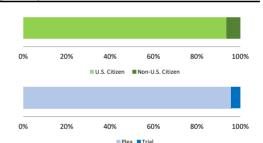
2019



Citizenship, Guilty Pleas, and Trials

2015

2016



			Drug		Fraud/Theft	Plea Trial		Money	
_	TOTAL	Immigration	Trafficking	Firearms	/Embezzle	Robbery	Child Porn	Laundering	All Other
	315	20	163	63	23	4	6	4	32
Mean Sentence (months)	51	3	59	40	15	215	68	50	59
Median Sentence (months)	34	4	41	37	12	219	66	48	15
IMPRISONMENT									
Total Receiving Imprisonment	301	20	157	61	20	4	6	4	29
Prison Only	289	20	152	60	14	4	6	4	29
Up to 12 Months	45	20	10	2	5	0	0	0	8
13 to 60 Months	152	0	78	47	9	0	3	3	12
61 to 120 Months	67	0	48	11	0	1	2	1	4
Over 120 Months	25	0	16	0	0	3	1	0	5
Prison and Alternatives	12	0	5	1	6	0	0	0	0
PROBATION									
Total Receiving Probation	14	0	6	2	3	0	0	0	3
Probation Only	8	0	3	2	1	0	0	0	2
Probation and Alternatives	6	0	3	0	2	0	0	0	1
FINE ONLY	0	0	0	0	0	0	0	0	0

Cases with indeterminable sentence terms are excluded from the calculation of the Mean Sentence or Median Sentence category. Sentences greater than 470 months and probation were included in the sentence average computations as 470 months and zero months, respectively. Cases in the Total Receiving Imprisonment, Total Receiving Probation, and Fine Only categories total 100 percent of all cases. Cases missing information required for a specific analysis were excluded from that analysis. Descriptions of variables used in this analysis are provided in Appendix A.