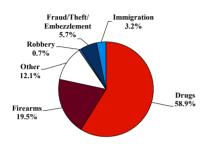
District at a Glance

Northern District of West Virginia Number of Federal Offenders Over Time

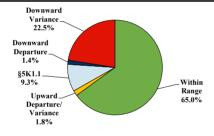
Fiscal Year 2019



Type of Crime



Sentence Imposed Relative to the Guideline Range



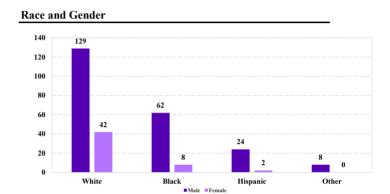
SENTENCING INFORMATION BY TYPE OF CRIME

0 0	419					
0 0 		310	235	262	282	
0						
0						
0						

2017

2018

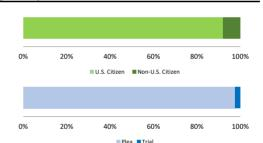
2019



Citizenship, Guilty Pleas, and Trials

2015

2016



			Drug		Fraud/Theft	■ Plea ■ Iriai		Money	
_	TOTAL	Immigration	Trafficking	Firearms	/Embezzle	Robbery	Child Porn	Laundering	All Other
-	282	9	165	55	16	2	5	0	30
Mean Sentence (months)	50	4	60	37	21		76		36
Median Sentence (months)	27	3	37	25	8		97		8
IMPRISONMENT									
Total Receiving Imprisonment	240	9	146	45	13	2	5	0	20
Prison Only	236	9	144	45	12	2	5	0	19
Up to 12 Months	44	8	21	4	5	0	0	0	6
13 to 60 Months	120	1	69	31	7	0	2	0	10
61 to 120 Months	41	0	28	9	0	1	3	0	0
Over 120 Months	31	0	26	1	0	1	0	0	3
Prison and Alternatives	4	0	2	0	1	0	0	0	1
PROBATION									
Total Receiving Probation	42	0	19	10	3	0	0	0	10
Probation Only	38	0	17	8	3	0	0	0	10
Probation and Alternatives	4	0	2	2	0	0	0	0	0
FINE ONLY	0	0	0	0	0	0	0	0	0

Cases with indeterminable sentence terms are excluded from the calculation of the Mean Sentence or Median Sentence category. Sentences greater than 470 months and probation were included in the sentence average computations as 470 months and zero months, respectively. Cases in the Total Receiving Imprisonment, Total Receiving Probation, and Fine Only categories total 100 percent of all cases. Cases missing information required for a specific analysis were excluded from that analysis. Descriptions of variables used in this analysis are provided in Appendix A.