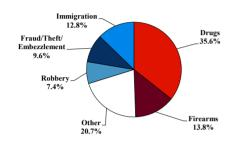
District at a Glance Western District of Wisconsin

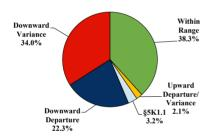
Fiscal Year 2019



Type of Crime

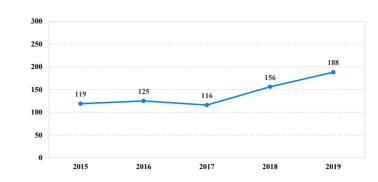


Sentence Imposed Relative to the Guideline Range

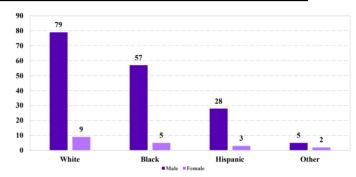


SENTENCING INFORMATION BY TYPE OF CRIME

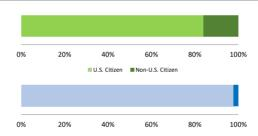
Number of Federal Offenders Over Time



Race and Gender



Citizenship, Guilty Pleas, and Trials



			Drug		Fraud/Theft	Plea Trial		Money	
	TOTAL 188	Immigration 24	Trafficking 67	Firearms 26	/Embezzle 18	Robbery 14	Child Porn 8	Laundering 4	All Other 27
Mean Sentence (months)	64	10	79	54	33	110	110	33	69
Median Sentence (months)	48	6	78	42	24	90	120	35	26
IMPRISONMENT									
Total Receiving Imprisonment	177	24	65	25	17	14	8	4	20
Prison Only	174	23	64	25	16	14	8	4	20
Up to 12 Months	24	16	3	0	3	0	0	0	2
13 to 60 Months	77	7	20	20	11	1	2	4	12
61 to 120 Months	47	0	28	3	1	10	4	0	1
Over 120 Months	26	0	13	2	1	3	2	0	5
Prison and Alternatives	3	1	1	0	1	0	0	0	0
PROBATION									
Total Receiving Probation	10	0	2	1	0	0	0	0	7
Probation Only	10	0	2	1	0	0	0	0	7
Probation and Alternatives	0	0	0	0	0	0	0	0	0
FINE ONLY	1	0	0	0	1	0	0	0	0

Cases with indeterminable sentence terms are excluded from the calculation of the Mean Sentence or Median Sentence category. Sentences greater than 470 months and probation were included in the sentence average computations as 470 months and zero months, respectively. Cases in the Total Receiving Imprisonment, Total Receiving Probation, and Fine Only categories total 100 percent of all cases. Cases missing information required for a specific analysis were excluded from that analysis. Descriptions of variables used in this analysis are provided in Appendix A.

SOURCE: U.S. Sentencing Commission, 2015 - 2019 Datafiles, USSCFY15 - USSCFY19.