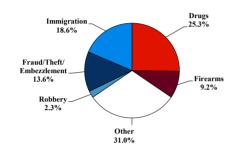
District at a Glance

Eastern District of Virginia

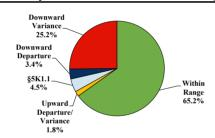
Fiscal Year 2019



Type of Crime

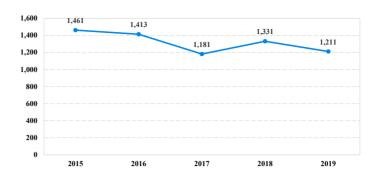


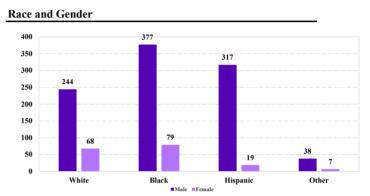
Sentence Imposed Relative to the Guideline Range



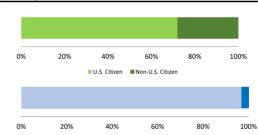
SENTENCING INFORMATION BY TYPE OF CRIME

Number of Federal Offenders Over Time





Citizenship, Guilty Pleas, and Trials



SERVICING IN ORWING	\DI 111	L OI CIMIVIL	Drug Trafficking 269		Fraud/Theft /Embezzle	■ Plea ■ Trial		Money	
	TOTAL 1,211	Immigration 225		Firearms		Robbery 28	Child Porn 50	Laundering 15	All Other
Mean Sentence (months)	47	5	102	50	24	153	106	48	25
Median Sentence (months)	12	3	84	36	11	151	74	30	0
IMPRISONMENT									
Total Receiving Imprisonment	891	223	265	96	102	28	49	15	113
Prison Only	865	223	258	94	93	28	48	13	108
Up to 12 Months	283	192	13	10	16	0	0	3	49
13 to 60 Months	275	31	80	53	58	1	16	6	30
61 to 120 Months	169	0	90	22	15	10	23	2	7
Over 120 Months	138	0	75	9	4	17	9	2	22
Prison and Alternatives	26	0	7	2	9	0	1	2	5
PROBATION									
Total Receiving Probation	244	2	4	16	56	0	1	0	165
Probation Only	193	1	1	2	40	0	1	0	148
Probation and Alternatives	51	1	3	14	16	0	0	0	17
FINE ONLY	76	0	0	0	7	0	0	0	69

Cases with indeterminable sentence terms are excluded from the calculation of the Mean Sentence or Median Sentence category. Sentences greater than 470 months and probation were included in the sentence average computations as 470 months and zero months, respectively. Cases in the Total Receiving Imprisonment, Total Receiving Probation, and Fine Only categories total 100 percent of all cases. Cases missing information required for a specific analysis were excluded from that analysis. Descriptions of variables used in this analysis are provided in Appendix A.