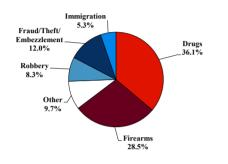
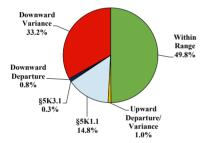
# **District at a Glance** Western District of Tennessee Fiscal Year 2019



## **Type of Crime**

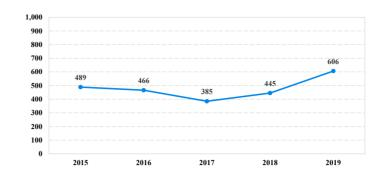


## Sentence Imposed Relative to the Guideline Range

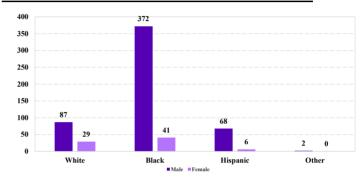


### SENTENCING INFORMATION BY TYPE OF CRIME

## Number of Federal Offenders Over Time



#### **Race and Gender**



## Citizenship, Guilty Pleas, and Trials



SENTENCING INFORMATION			Drug		Fraud/Theft	Plea Trial		Money	
	TOTAL 606	Immigration		Firearms 173	/Embezzle 73	Robbery 50	Child Porn 4	•	All Other 44
		32							
Mean Sentence (months)	72	5	82	57	14	170	124	27	124
Median Sentence (months)	46	5	61	42	6	121	129	9	37
IMPRISONMENT									
<b>Total Receiving Imprisonment</b>	560	31	214	169	47	50	4	9	36
Prison Only	538	31	207	165	40	50	4	7	34
Up to 12 Months	71	27	15	7	15	1	0	2	4
13 to 60 Months	244	4	84	110	23	7	1	4	11
61 to 120 Months	134	0	78	33	2	16	1	0	4
Over 120 Months	89	0	30	15	0	26	2	1	15
Prison and Alternatives	22	0	7	4	7	0	0	2	2
PROBATION									
<b>Total Receiving Probation</b>	46	1	4	4	26	0	0	3	8
Probation Only	29	1	0	0	20	0	0	2	6
Probation and Alternatives	17	0	4	4	6	0	0	1	2
FINE ONLY	0	0	0	0	0	0	0	0	0

Cases with indeterminable sentence terms are excluded from the calculation of the Mean Sentence or Median Sentence category. Sentences greater than 470 months and probation were included in the sentence average computations as 470 months and zero months, respectively. Cases in the Total Receiving Imprisonment, Total Receiving Probation, and Fine Only categories total 100 percent of all cases. Cases missing information required for a specific analysis were excluded from that analysis. Descriptions of variables used in this analysis are provided in Appendix A.

SOURCE: U.S. Sentencing Commission, 2015 - 2019 Datafiles, USSCFY15 - USSCFY19.