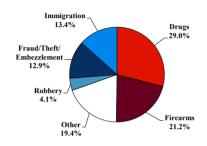
District at a Glance

Northern District of Oklahoma

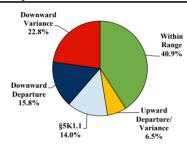
Fiscal Year 2019



Type of Crime

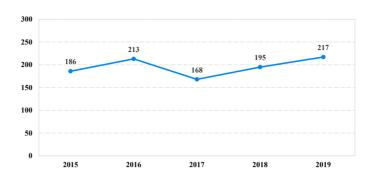


Sentence Imposed Relative to the Guideline Range

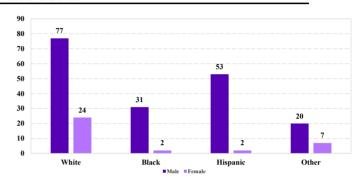


SENTENCING INFORMATION BY TYPE OF CRIME

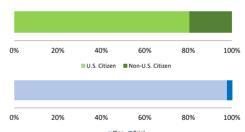
Number of Federal Offenders Over Time



Race and Gender



Citizenship, Guilty Pleas, and Trials



SERVICE OF THE ORIGINATION	SING IN ORMATION BY THE OF CRIME				■ Plea ■ Trial				
		Immigration 29	Drug Trafficking 57	Firearms 46	Fraud/Theft /Embezzle 28	Robbery 9	Child Porn	Money Laundering 0	All Other
_	TOTAL 217								
Mean Sentence (months)	56	11	59	35	14	191	90		102
Median Sentence (months)	24	6	37	30	7	156	87		24
IMPRISONMENT									
Total Receiving Imprisonment	186	28	52	39	21	9	6	0	31
Prison Only	155	28	36	36	17	8	5	0	25
Up to 12 Months	41	22	3	3	7	0	0	0	6
13 to 60 Months	70	5	18	28	10	1	1	0	7
61 to 120 Months	19	1	9	5	0	1	2	0	1
Over 120 Months	25	0	6	0	0	6	2	0	11
Prison and Alternatives	31	0	16	3	4	1	1	0	6
PROBATION									
Total Receiving Probation	28	1	5	7	5	0	0	0	10
Probation Only	20	1	3	3	4	0	0	0	9
Probation and Alternatives	8	0	2	4	1	0	0	0	1
FINE ONLY	3	0	0	0	2	0	1	0	0

Cases with indeterminable sentence terms are excluded from the calculation of the Mean Sentence or Median Sentence category. Sentences greater than 470 months and probation were included in the sentence average computations as 470 months and zero months, respectively. Cases in the Total Receiving Imprisonment, Total Receiving Probation, and Fine Only categories total 100 percent of all cases. Cases missing information required for a specific analysis were excluded from that analysis. Descriptions of variables used in this analysis are provided in Appendix A.