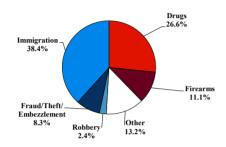
# **District at a Glance**

## National

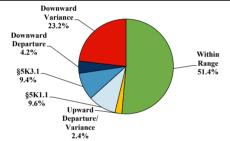
### Fiscal Year 2019



#### **Type of Crime**

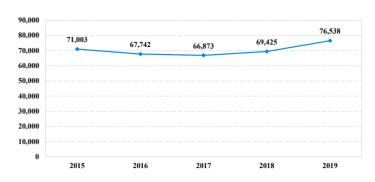


#### Sentence Imposed Relative to the Guideline Range

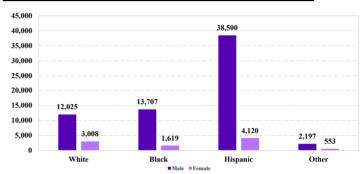


#### SENTENCING INFORMATION BY TYPE OF CRIME

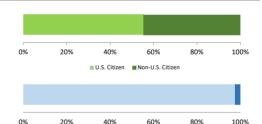
#### Number of Federal Offenders Over Time



#### **Race and Gender**



#### Citizenship, Guilty Pleas, and Trials



Plea Tria Drug Fraud/Theft Money **Immigration Trafficking** TOTAL Firearms /Embezzle Child Porn Laundering All Other Robbers 76,538 29,354 19,830 8,481 6,390 1,825 1,368 1,177 8,113 Mean Sentence (months) 42 9 50 21 109 103 76 61 60 Median Sentence (months) 18 6 60 39 12 92 84 33 12 IMPRISONMENT 7,994 4,738 **Total Receiving Imprisonment** 70,231 27,991 19,099 1,800 1,354 1,040 6,215 Prison Only 68,138 27,715 18,458 7,700 4,384 1,727 1,325 985 5,844 Up to 12 Months 24,869 19,835 1,252 487 1,357 36 27 152 1,723 13 to 60 Months 7,730 8,088 5,048 2,566 502 404 466 2,332 27,136 61 to 120 Months 9,799 144 5,599 1,736 382 601 553 198 586 6 Over 120 Months 6,334 3,519 429 79 588 341 169 1,203 Prison and Alternatives 2,093 276 641 294 354 73 29 55 371 PROBATION **Total Receiving Probation** 5,888 1,361 729 487 1,573 25 13 137 1,563 Probation Only 4,558 1,168 521 306 1,192 17 10 89 1,255 Probation and Alternatives 1,330 193 208 181 381 8 3 48 308 FINE ONLY 419 2 0 79 Û A 335

Cases with indeterminable sentence terms are excluded from the calculation of the Mean Sentence or Median Sentence category. Sentences greater than 470 months and probation were included in the sentence average computations as 470 months and zero months, respectively. Cases in the Total Receiving Imprisonment, Total Receiving Probation, and Fine Only categories total 100 percent of all cases. Cases missing information required for a specific analysis were excluded from that analysis. Descriptions of variables used in this analysis are provided in Appendix A.

SOURCE: U.S. Sentencing Commission, 2015 - 2019 Datafiles, USSCFY15 - USSCFY19