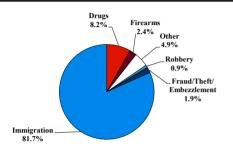
# District at a Glance

## **District of New Mexico**

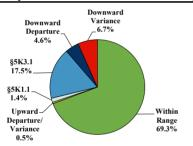
### Fiscal Year 2019



Type of Crime

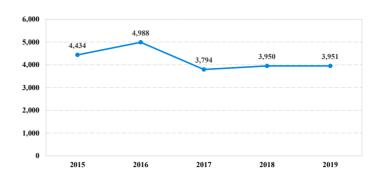


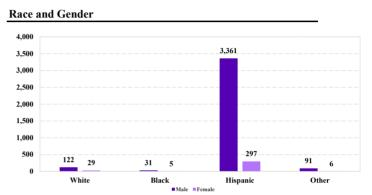
#### Sentence Imposed Relative to the Guideline Range



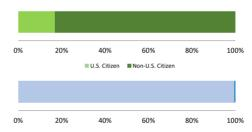
#### SENTENCING INFORMATION BY TYPE OF CRIME

#### **Number of Federal Offenders Over Time**





#### Citizenship, Guilty Pleas, and Trials



SERVIERO IN ORMITTO	V DI III	LOI CRIME	Drug		Fraud/Theft	■ Plea ■ Trial		Money	
	TOTAL 3,951	Immigration 3,229	Trafficking 322	Firearms 96	/Embezzle	Robbery 34	Child Porn 9	Laundering 9	All Other 176
Mean Sentence (months)	14	4	48	65	9	93	101	53	87
Median Sentence (months)	2	2	36	51	1	59	96	42	32
IMPRISONMENT									
<b>Total Receiving Imprisonment</b>	3,905	3,216	312	94	69	34	9	7	164
Prison Only	3,702	3,193	250	69	64	19	5	7	95
Up to 12 Months	3,106	2,964	63	3	54	1	0	1	20
13 to 60 Months	446	227	112	39	9	12	2	4	41
61 to 120 Months	95	2	57	17	0	4	2	1	12
Over 120 Months	55	0	18	10	1	2	1	1	22
Prison and Alternatives	203	23	62	25	5	15	4	0	69
PROBATION									
<b>Total Receiving Probation</b>	46	13	10	2	7	0	0	2	12
Probation Only	39	10	8	2	6	0	0	2	11
Probation and Alternatives	7	3	2	0	1	0	0	0	1
FINE ONLY	0	0	0	0	0	0	0	0	0

Cases with indeterminable sentence terms are excluded from the calculation of the Mean Sentence or Median Sentence category. Sentences greater than 470 months and probation were included in the sentence average computations as 470 months and zero months, respectively. Cases in the Total Receiving Imprisonment, Total Receiving Probation, and Fine Only categories total 100 percent of all cases. Cases missing information required for a specific analysis were excluded from that analysis. Descriptions of variables used in this analysis are provided in Appendix A.