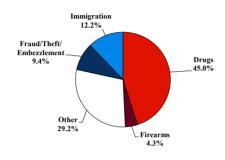
District at a Glance

District of North Dakota

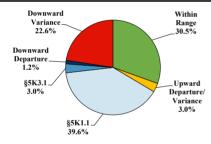
Fiscal Year 2019



Type of Crime

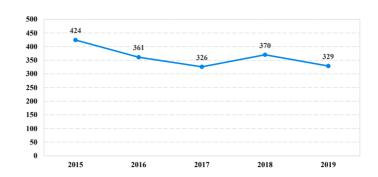


Sentence Imposed Relative to the Guideline Range



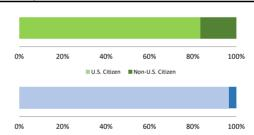
SENTENCING INFORMATION BY TYPE OF CRIME

Number of Federal Offenders Over Time



Race and Gender 80 70 69 68 54 54 20 10 White Black Hispanic Other

Citizenship, Guilty Pleas, and Trials



	Drug				Fraud/Theft	■ Plea ■ Trial		Money	
	TOTAL 329	Immigration 40		Firearms	/Embezzle	Robbery 0	Child Porn 5	Laundering 13	All Other 78
Mean Sentence (months)	57	3	77	49	13		163	96	54
Median Sentence (months)	24	2	60	36	0		120	60	21
IMPRISONMENT									
Total Receiving Imprisonment	320	38	148	14	26	0	5	13	76
Prison Only	307	38	141	14	25	0	5	12	72
Up to 12 Months	101	37	28	2	13	0	0	0	21
13 to 60 Months	111	1	44	8	11	0	1	6	40
61 to 120 Months	48	0	37	3	1	0	3	2	2
Over 120 Months	47	0	32	1	0	0	1	4	9
Prison and Alternatives	13	0	7	0	1	0	0	1	4
PROBATION									
Total Receiving Probation	9	2	0	0	5	0	0	0	2
Probation Only	8	2	0	0	5	0	0	0	1
Probation and Alternatives	1	0	0	0	0	0	0	0	1
FINE ONLY	0	0	0	0	0	0	0	0	0

Cases with indeterminable sentence terms are excluded from the calculation of the Mean Sentence or Median Sentence category. Sentences greater than 470 months and probation were included in the sentence average computations as 470 months and zero months, respectively. Cases in the Total Receiving Imprisonment, Total Receiving Probation, and Fine Only categories total 100 percent of all cases. Cases missing information required for a specific analysis were excluded from that analysis. Descriptions of variables used in this analysis are provided in Appendix A.