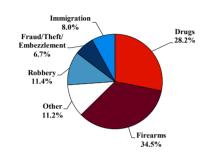
# District at a Glance

# Middle District of North Carolina Number of Federal Offenders Over Time

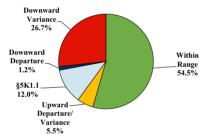
## Fiscal Year 2019



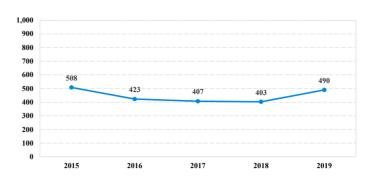
#### Type of Crime

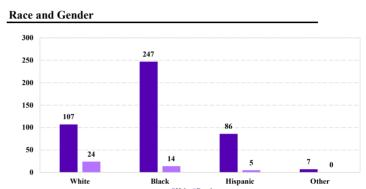


### Sentence Imposed Relative to the Guideline Range

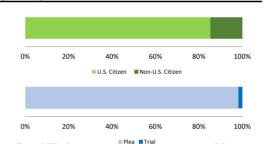


### SENTENCING INFORMATION BY TYPE OF CRIME





#### Citizenship, Guilty Pleas, and Trials



			Drug		Fraud/Theft	Fied Tildi		Money	
_	TOTAL 490	Immigration 39	Trafficking 135	Firearms 169	/Embezzle	Robbery 56	Child Porn 19	Laundering 6	All Other
Mean Sentence (months)	68	13	86	68	21	89	92	61	64
Median Sentence (months)	60	9	84	60	24	78	80	23	15
IMPRISONMENT									
<b>Total Receiving Imprisonment</b>	450	35	124	160	25	56	19	5	26
Prison Only	439	35	123	158	23	55	19	5	21
Up to 12 Months	30	19	1	0	3	0	0	0	7
13 to 60 Months	191	16	39	85	19	19	3	3	7
61 to 120 Months	152	0	55	56	1	23	13	1	3
Over 120 Months	66	0	28	17	0	13	3	1	4
Prison and Alternatives	11	0	1	2	2	1	0	0	5
PROBATION									
<b>Total Receiving Probation</b>	40	4	11	9	8	0	0	1	7
Probation Only	32	3	10	5	8	0	0	0	6
Probation and Alternatives	8	1	1	4	0	0	0	1	1
FINE ONLY	0	0	0	0	0	0	0	0	0

Cases with indeterminable sentence terms are excluded from the calculation of the Mean Sentence or Median Sentence category. Sentences greater than 470 months and probation were included in the sentence average computations as 470 months and zero months, respectively. Cases in the Total Receiving Imprisonment, Total Receiving Probation, and Fine Only categories total 100 percent of all cases. Cases missing information required for a specific analysis were excluded from that analysis. Descriptions of variables used in this analysis are provided in Appendix A.