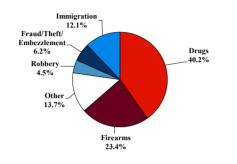
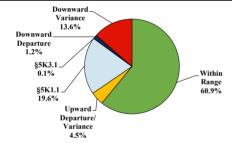
District at a Glance Eastern District of North Carolina<u>Number of Federal Offenders Over Time</u> Fiscal Year 2019



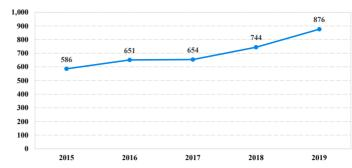
Type of Crime



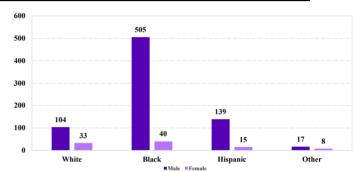
Sentence Imposed Relative to the Guideline Range



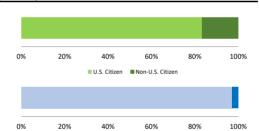
SENTENCING INFORMATION BY TYPE OF CRIME



Race and Gender



Citizenship, Guilty Pleas, and Trials



SENTENCING INFORMATION			Drug		Fraud/Theft	Plea Trial		Money	
	TOTAL 876	Immigration		Firearms 205	/Embezzle 54	Robbery 39	Child Porn 9	Laundering 6	All Other 125
		106							
Mean Sentence (months)	69	11	97	66	26	156	152	20	40
Median Sentence (months)	42	7	84	48	3	130	151	17	0
IMPRISONMENT									
Total Receiving Imprisonment	766	102	317	199	35	39	9	4	61
Prison Only	759	102	316	198	31	39	9	3	61
Up to 12 Months	110	67	7	6	11	0	0	0	19
13 to 60 Months	302	35	103	119	17	1	0	3	24
61 to 120 Months	195	0	120	51	1	15	3	0	5
Over 120 Months	152	0	86	22	2	23	6	0	13
Prison and Alternatives	7	0	1	1	4	0	0	1	0
PROBATION									
Total Receiving Probation	96	4	15	6	15	0	0	2	54
Probation Only	77	3	12	2	12	0	0	2	46
Probation and Alternatives	19	1	3	4	3	0	0	0	8
FINE ONLY	14	0	0	0	4	0	0	0	10

Cases with indeterminable sentence terms are excluded from the calculation of the Mean Sentence or Median Sentence category. Sentences greater than 470 months and probation were included in the sentence average computations as 470 months and zero months, respectively. Cases in the Total Receiving Imprisonment, Total Receiving Probation, and Fine Only categories total 100 percent of all cases. Cases missing information required for a specific analysis were excluded from that analysis. Descriptions of variables used in this analysis are provided in Appendix A.

SOURCE: U.S. Sentencing Commission, 2015 - 2019 Datafiles, USSCFY15 - USSCFY19.