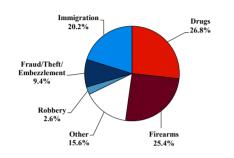
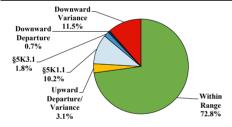
# **District at a Glance** Southern District of Mississippi Fiscal Year 2019

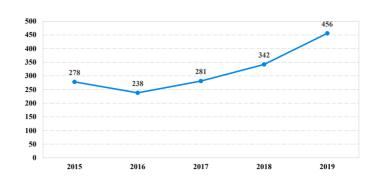
### **Type of Crime**



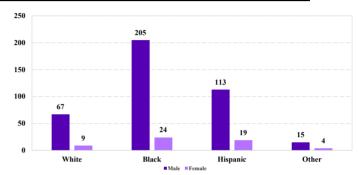
### Sentence Imposed Relative to the Guideline Range



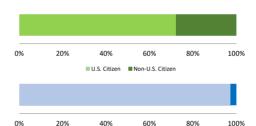
## Number of Federal Offenders Over Time



#### **Race and Gender**



### Citizenship, Guilty Pleas, and Trials



#### SENTENCING INFORMATION BY TYPE OF CRIME Plea Trial Fraud/Theft Drug Money **Immigration Trafficking** TOTAL Firearms /Embezzle Robberv Child Porn Laundering All Other Mean Sentence (months) Median Sentence (months) IMPRISONMENT **Total Receiving Imprisonment** Prison Only Up to 12 Months 13 to 60 Months 61 to 120 Months Over 120 Months Prison and Alternatives PROBATION **Total Receiving Probation** Probation Only Probation and Alternatives FINE ONLY Û A A Û

Cases with indeterminable sentence terms are excluded from the calculation of the Mean Sentence or Median Sentence category. Sentences greater than 470 months and probation were included in the sentence average computations as 470 months and zero months, respectively. Cases in the Total Receiving Imprisonment, Total Receiving Probation, and Fine Only categories total 100 percent of all cases. Cases missing information required for a specific analysis were excluded from that analysis. Descriptions of variables used in this analysis are provided in Appendix A.

SOURCE: U.S. Sentencing Commission, 2015 - 2019 Datafiles, USSCFY15 - USSCFY19